



Lucrative Production Business of

Magnesium Stearate

Business Opportunities in Chemical Industry.



Introduction

Magnesium stearate, often known as Mg(C18H35O2)2, is a chemical substance having the formula Mg(C18H35O2)2. It's a soap made up of two stearate (stearic acid's anion) and one magnesium cation (Mg2+) equivalents in a salt. Magnesium stearate is a powder that is white and insoluble in water. Its softness, insolubility in a wide range of solvents, and low toxicity are all used in its applications.



It's utilized in the manufacturing of medications and cosmetics as a releasing agent and as a component or lubricant. Magnesium stearate is made up of stearic acid and magnesium, an important element. It's a blend of pure stearic acid and palmitic acid with a stearic acid content of at least 40.0 percent and a total acid content of at least 90.0 percent. The FDA considers magnesium stearate to be generally safe.



Magnesium stearate is available as a salt and is used in industry for its lubricating characteristics in capsules and tablets. It's used to keep pharmaceutical substances from sticking to equipment in the manufacturing process. Magnesium stearate can come from both animal and plant sources.





The Purpose of Magnesium Stearate

1. Medications: Magnesium stearate is referred to as a "flow agent" by pharmaceutical companies. Its primary function is to prevent the contents of a capsule from adhering together. It also acts as a barrier between the drugs and the equipment that produce them. The powder increases the pharmaceutical capsules' uniformity and quality.



2. <u>Cosmetics:</u> Magnesium stearate is a useful ingredient in the cosmetics industry for a variety of reasons. It serves as a bulking agent, anti-caking agent, colourant, and other functions.





Uses of Magnesium Stearate

The magnesium salt of the fatty acid stearic acid is magnesium stearate. It's been utilised as an emulsifier, binder, and thickener in the food business for decades, as well as an anticaking, lubricant, release, and antifoaming agent. Food supplements, confectionary, chewing gum, herbs & spices, and baking components all include it. In the manufacture of pharmaceutical tablets, capsules, and powders, magnesium stearate is frequently employed as an inactive component.



In the production of medicinal tablets, capsules, and powders, magnesium stearate is frequently employed as an anti-adherent. The material is especially beneficial in this regard since it possesses lubricating characteristics, which prevent ingredients from sticking to production equipment during the compression of chemical powders into solid tablets; magnesium stearate is the most often used tablet lubricant.



However, it may result in decreased wettability and slower disintegration of the tablets, as well as slower and even lower drug solubility. Magnesium stearate can be utilized in dry coating techniques as well.





Market Outlook

The global magnesium stearate market was worth \$1,492.3 million in 2019, and it is predicted to grow at a rate of 5.3 percent between 2020 and 2030. One of the primary factors encouraging the expansion of the worldwide magnesium stearate market is the rapid growth of the pharmaceuticals sector in Asia-Pacific (APAC), as well as the increasing consumption of the compound in the personal care sector.

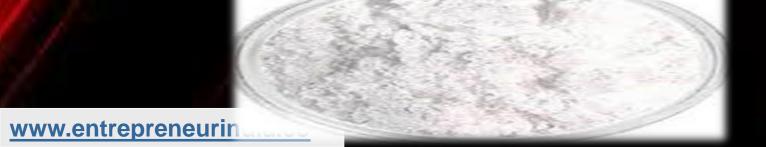


Pharmaceutical, personal care, and food and beverage sectors are among the industries that use the product. It's widely utilised in the pharmaceutical business as a lubricant, binder, and filler in tablet processing, excipients, and ointment manufacture. The market is likely to see increasing investment in R&D efforts from key market participants. The market is expected to rise due to the increasing use of magnesium stearate as an excipient in tablets, capsules, and other medication formulations.

www.entrepreneurindia.co



The market is growing due to rising health consciousness among people all over the world, as well as rising disposable incomes in nations like China and India. However, rising raw material prices, such as stearic acid, have hampered demand for the product. The market's upward ascent is being hampered by rising raw material prices.





Key Players

- Baerlocher GmbH
- Nimbasia
- Valtris Specialty Chemicals
- James M. Brown Ltd.
- Faci Asia Pacific Pte Ltd



Machinery Photographs



STORAGE TANK





WATER PUMP





FEEDING PUMP





128.72 128.72

0.00

0.00

0.00

0.00

0.00

0.00

0.00

0.00

0.00

0.00

0.00

0.00

0.00

0.00

386.16 386.16

514.88 514.88

0.00

0.00

0.00

0.00

0.00

0.00

0.00

0.00

0.00

0.00

www.niir.org

59.00 59.00 Share Premium
Other Type Share
301.47 Capital

20.25 Cash Subsidy

0.00 Borrowings

8.00 Reserves & Surplus

15.00 Internal Cash Accruals

5.00 Debentures / Bonds

Unsecured

29.00 Loans/Deposits

32.16

514.88 TOTAL

Long/Medium Term

45.00 Capital

Total

Particulars

COST OF PROJECT

Particulars

Land & Site Development

Plant & Machineries

Motor Vehicles

Equipments

& Exp.

Deposits

Capital

TOTAL

Office Automation

Franchise & Other

Preliminary& Pre-

operative Exp

Provision for

Contingencies

Technical Knowhow Fees

Margin Money - Working

www.entrepreneurindia.co

Exp.

Buildings

Existing Proposed

0.00

0.00

0.00

0.00

0.00

0.00

0.00

0.00

0.00

0.00

0.00

45.00

8.00

20.25

15.00

0.00

5.00

29.00

32.16

514.88

EPS	CEPS	Per Share	Per e Share	Per Share		No.of Times	

%

100.00

100.00

100.00

100.00

100.00 13.42

6.08

8.51

10.98

15.82

1-2

2-3

3-4

4-5

5-6

6.08

8.51

10.98

13.42

15.82

10.76

12.54

14.45

16.41

18.40

www.entrepreneurindia.co

16.08

24.58

35.56

48.98

64.80

24.00

18.00

12.00

6.00

0.00

0.00

0.00

0.00

0.00

0.00

%

0.00

0.00

0.00

0.00

0.00

6.08

8.51

10.98

13.42

15.82

1.00

1.00

1.00

1.00

1.00

%

0.00

0.00

0.00

0.00

0.00

npcs

												3	www.niir	.org
Year	D.	S. C. R.		Debt / - Deposit s Debt	Equity as- Equity	Total Net Worth	Return on Net Worth		Profita	bility Ra	atio		Assets Turnover Ratio	Current Ratio
	Individual	Cumul	Overall					GPM	PBT	PAT	Net	P/V		

%

%

10.29%

11.60%

12.48%

13.49%

%

6.20%

8.23%

9.68%

11.47%

13.08% 10.72%

%

4.65%

5.58%

6.30%

6.84%

7.26%

Contrib Ratio

%

20.57

%

20.57

%

20.57

%

20.57

%

20.57

%

2.36

2.52

2.55

2.50

2.39

npcs

1.06

1.31

1.59

1.88

2.67

ution

346.15

403.83

461.52

519.21

576.90

ative

(Number of times)

1.54

1.67

1.81

1.96

2.12

www.entrepreneurindia.co

2.12

Initial

1-2

2-3

3-4

4-5

5-6

1.54

1.80

2.12

2.49

2.95

(Number of

times)

3.00

1.49

0.73

0.34

0.12

0.00

3.00

1.49

0.73

0.34

0.12

0.00

%

2.51

1.50

0.95

0.62

0.42

Cash BEP (% of Installed Capacity)

Total BEP (% of Installed Capacity)

IRR, PAYBACK and FACR

Internal Rate of Return .. (In %age)

Payback Period of the Project is (In Years)





10.688

38.46%

44.22%



Major Queries/Questions Answered in the Report?

- 1. What is Magnesium Stearate Manufacturing industry?
- 2. How has the Magnesium Stearate Manufacturing industry performed so far and how will it perform in the coming years?
- 3. What is the Project Feasibility of Magnesium Stearate Manufacturing Plant?
- 4. What are the requirements of Working Capital for setting up Magnesium Stearate Manufacturing plant?

- 5. What is the structure of the Magnesium Stearate Manufacturing Business and who are the key/major players?
- 6. What is the total project cost for setting up Magnesium Stearate Manufacturing Business?
- 7. What are the operating costs for setting up Magnesium Stearate Manufacturing plant?
- 8. What are the machinery and equipment requirements for setting up Magnesium Stearate Manufacturing plant?
- 9. Who are the Suppliers and Manufacturers of Plant & Machinery for setting up Magnesium Stearate Manufacturing plant?

www.entrepreneurindia.co



- 10. What are the requirements of raw material for setting up Magnesium Stearate Manufacturing plant?
- 11. Who are the Suppliers and Manufacturers of Raw materials for setting up Magnesium Stearate Manufacturing Business?
- **12.What is the Manufacturing Process of Magnesium Stearate?**
- 13. What is the total size of land required for setting up Magnesium Stearate Manufacturing plant?
- 14. What will be the income and expenditures for Magnesium Stearate Manufacturing Business?

- 15. What are the Projected Balance Sheets of Magnesium Stearate Manufacturing plant?
- 16. What are the requirement of utilities and overheads for setting up Magnesium Stearate Manufacturing plant?
- 17. What is the Built up Area Requirement and cost for setting up Magnesium Stearate Manufacturing Business?
- 18. What are the Personnel (Manpower) Requirements for setting up Magnesium Stearate Manufacturing Business?
- 19. What are Statistics of Import & Export for Magnesium Stearate?

- 20. What is the time required to break-even of Magnesium Stearate Manufacturing Business?
- 21. What is the Break-Even Analysis of Magnesium Stearate Manufacturing plant?
- 22. What are the Project financials of Magnesium Stearate Manufacturing Business?
- 23. What are the Profitability Ratios of Magnesium Stearate Manufacturing Project?
- 24. What is the Sensitivity Analysis-Price/Volume of Magnesium Stearate Manufacturing plant?
- 25.What are the Projected Pay-Back Period and IRR of Magnesium Stearate Manufacturing plant?

www.entepreneurindia.co



- 26.What is the Process Flow Sheet Diagram Of Magnesium Stearate Manufacturing project?
- 27. What are the Market Opportunities for setting up Magnesium Stearate Manufacturing plant?
- 27. What is the Market Study and Assessment for setting up Magnesium Stearate Manufacturing Business?
- 27. What is the Plant Layout for setting up Magnesium Stearate Manufacturing Business?





1. INTRODUCTION

- 2. USES
- 3. APPLICATIONS
- 4. PROPERTIES/SPECIFICATIONS
- **5.B.I.S. SPECIFICATIONS**
 - IS 2521: 1984 (REAFFIRMED YEAR: 2016) MAGNESIUM STEARATE FOR COSMETIC INDUSTRY

6. MARKET SURVEY

- MARKET OVERVIEW
- KEY MARKET TRENDS
- 7. EXPORT & IMPORT: ALL COUNTRIES
 - EXPORT: ALL COUNTRIES
 - IMPORT: ALL COUNTRIES



8. FINANCIALS & COMPARISON OF MAJOR INDIAN PLAYERS/COMPANIES

- ABOUT FINANCIAL STATEMENTS OF CMIE DATABASE
- PROFITS & APPROPRIATIONS
- Total Liabilities
- Total Assets
- NET CASH FLOW FROM OPERATING ACTIVITIES
- SECTION I
 - Name of Company with Contact Details
 - Name of Director(S)
 - Plant Capacity
 - Location of Plant
 - Name of Raw Material(S) Consumed With Quantity & Cost



SECTION – II

- Assets
- Cash Flow
- Cost as %ge of Sales
- Growth in Assets & Liabilities
- Growth in Income & Expenditure
- Income & Expenditure
- Liabilities
- Liquidity Ratios
- Profitability Ratio
- Profits
- Return Ratios
- Structure of Assets & Liabilities (%)
- Working Capital & Turnover Ratios

9. COMPANY PROFILE OF MAJOR PLAYERS



10.EXPORT & IMPORT STATISTICS OF INDIA

- EXPORT STATISTICS OF MAGNESIUM STEARATE
- IMPORT STATISTICS OF MAGNESIUM STEARATE
- 11.PRESENT MANUFACTURERS
- 12.FORMULATIONS
- 13.RAW MATERIALS DETAILS
- 14.MANUFACTURING PROCESS & MASS BALANCE
- 15.PROCESS FLOW DIAGRAM
- 16.ENVIRONMENTAL IMPLICATIONS
- 17. SAFETY DATA SHEETS
- 18.IMPLEMENTATION SCHEDULE



19.BUYER'S LIST

- CONTACT DETAILS OF BUYER'S
- Name of Director(S)
- CREDIT RATINGS
- PLANT CAPACITY
- LOCATION OF PLANT
- COMPANY WISE CONSUMPTION DETAIL OF THE RAW MATERIALS

20.SUPPLIERS OF RAW MATERIALS

21.SUPPLIERS OF PLANT & MACHINERY

22.PHOTOGRAPHS/IMAGES FOR REFERENCE

- PRODUCT PHOTOGRAPHS
- MACHINERY PHOTOGRAPHS
- RAW MATERIAL PHOTOGRAPHS

23.PLANT LAYOUT



Project Financials

Pro	ect	at	a	GI	an	ce

Annexure

•	Assumptions for Profitability workings	······································
•	Plant Economics	2
•	Production Schedule	3
•	Land & Building	4
	Factory Land & Building	
	Site Development Evpenses	



Plant & Machinery5 Indigenous Machineries
Other Machineries (Miscellaneous, Laboratory etc
Other Fixed Assets6
Furniture & Fixtures
Pre-operative and Preliminary Expenses
Technical Knowhow
Provision of Contingencies
Working Capital Requirement Per Month7
Raw Material
Packing Material
Lab & ETP Chemical Cost
Consumable Store



•	Overheads Required Per Month and Per Ann Utilities & Overheads (Power, Water and Royalty and Other Charges	
	Selling and Distribution Expenses	
•	Salary and Wages	9
•	Turnover Per Annum	10
	Share Conitel	
	Share Capital Equity Capital	
	Preference Share Capital	



- □ Annexure 1 :: Cost of Project and Means of Finance
- ☐ Annexure 2 :: Profitability and Net Cash Accruals
 - Revenue/Income/Realisation
- Expenses/Cost of Products/Services/Items
- Gross Profit
- Financial Charges
- Total Cost of Sales
- Net Profit After Taxes
- Net Cash Accruals



- □ Annexure 3 :: Assessment of Working Capital requirements
- Current Assets
- Gross Working Capital
- Current Liabilities
- Net Working Capital
- Working Note for Calculation of Work-in-process
- ■Annexure 4 :: Sources and Disposition of Funds



- □ Annexure 5 :: Projected Balance Sheets
- ROI (Average of Fixed Assets)
- RONW (Average of Share Capital)
- ROI (Average of Total Assets)
- ☐ Annexure 6 :: Profitability Ratios
- D.S.C.R
- Earnings Per Share (EPS)
- Debt Equity Ratio



- □ Annexure 7 :: Break-Even Analysis
- Variable Cost & Expenses
- Semi-Variable/Semi-Fixed Expenses
- Profit Volume Ratio (PVR)
- Fixed Expenses / Cost
- B.E.P



□ Annexure 8 to 11 :: Sensitivity Analysis-Price/Volume

- Resultant N.P.B.T
- Resultant D.S.C.R
- Resultant PV Ratio
- Resultant DER
- Resultant ROI
- Resultant BEP



- □ Annexure 12 :: Shareholding Pattern and Stake Status
- Equity Capital
- Preference Share Capital
- □ Annexure 13 :: Quantitative Details-Output/Sales/Stocks
- Determined Capacity P.A of Products/Services
- Achievable Efficiency/Yield % of Products/Services/Items
- Net Usable Load/Capacity of Products/Services/Items
- Expected Sales/ Revenue/ Income of Products/ Services/ Items



- ☐ Annexure 14 :: Product wise Domestic Sales Realisation
- ☐ Annexure 15 :: Total Raw Material Cost
- ☐ Annexure 16 :: Raw Material Cost per unit
- ☐ Annexure 17 :: Total Lab & ETP Chemical Cost
- ☐ Annexure 18 :: Consumables, Store etc.
- ☐ Annexure 19 :: Packing Material Cost
- □ Annexure 20 :: Packing Material Cost Per Unit



- ☐ Annexure 21 :: Employees Expenses
- ☐ Annexure 22 :: Fuel Expenses
- ☐ Annexure 23 :: Power/Electricity Expenses
- ☐ Annexure 24 :: Royalty & Other Charges
- ☐ Annexure 25 :: Repairs & Maintenance Expenses
- ☐ Annexure 26 :: Other Manufacturing Expenses
- □ Annexure 27 :: Administration Expenses
- ☐ Annexure 28 :: Selling Expenses



- □ Annexure 29 :: Depreciation Charges as per Books (Total)
- □ Annexure 30 :: Depreciation Charges as per Books (P & M)
- ☐ Annexure 31 :: Depreciation Charges as per IT Act WDV (Total)
- □ Annexure 32 :: Depreciation Charges as per IT Act WDV(P & M)
- Annexure 33 :: Interest and Repayment Term Loans
- Annexure 34 :: Tax on Profits
- □ Annexure 35 :: Projected Pay-Back Period and IRR







- ✓ This report helps you to identify a profitable project for investing or diversifying into by throwing light to crucial areas like industry size, market potential of the product and reasons for investing in the product.
- ✓ This report provides vital information on the product like it's characteristics and segmentation.
- ✓ This report helps you market and place the product correctly by identifying the target customer group of the product.

- ✓ This report helps you understand the viabil
- ✓ This report helps you understand the viability of the project by disclosing details like machinery required, project costs and snapshot of other project financials.
- ✓ The report provides a glimpse of government regulations applicable on the industry.
- ✓ The report provides forecasts of key parameters
 which helps anticipate the industry performance
 and make sound business decisions.









- Our research reports broadly cover Indian markets, present analysis, outlook and forecast for a period of five years.
- The market forecasts are developed on the basis of secondary research and are cross-validated through interactions with the industry players.
- We use reliable sources of information and databases. And information from such sources is processed by us and included in the report

Scope of the Report

The report titled "Market Survey cum Detailed Techno Economic Feasibility Report on Magnesium Stearate." provides an insight into Magnesium Stearate market in India with focus on uses and applications, Manufacturing Process, Process Flow Sheets, Plant Layout and Project Financials of Magnesium Stearate project. The report assesses the market sizing and growth of the Indian Magnesium Stearate Industry. While expanding a current business or while venturing into new business, entrepreneurs are often faced with the dilemma of zeroing in on a suitable product/line. And before diversifying/venturing into any product, they wish to study the following aspects of the identified product:





- Good Present/Future Demand
- Export-Import Market Potential
- Raw Material & Manpower Availability
- Project Costs and Payback Period

We at NPCS, through our reliable expertise in the project consultancy and market research field, have demystified the situation by putting forward the emerging business opportunity in the Magnesium Stearate sector in India along with its business prospects. Through this report we have identified Magnesium Stearate project as a lucrative investment avenue.




Tags

```
#DetailedProjectReport
                             #businessconsultant
                   #feasibilityReport
#BusinessPlan
                                          #NPCS
#StartupBusinessPlan #startupinvestment #startup
#bussinessplanshub
                           #Startupbusiness4you
#StartupBusinessPlan #startupinvestment #startup
                        #StartupIndiaConsultants
#InvestInStartups
#Plan4Business
                                    #StartupPlan
#InvestingCapitalForBusiness #MagnesiumStearate
#MagnesiumStearateMarket
                              #ChemicalIndustry
#ChemicalBusiness #ChemicalProject
```



NIR PROJECT CONSULTANCY SERVICES (NPCS) can provide Detailed Project Report on Magnesium Stearate



See more

Project Reports & Profiles
BOOKS
Market Research Penert

Market Research Report



Visit us at



www.entrepreneurindia.co



www.niir.org



Must Visit Links



Start a Business in Africa, Click Here



Start a Business in India, Click Here



Start a Business in Middle East, Click Here



Start a Business in Asia, Click Here



Start a Business in Potential Countries for Doing Business, Click Here



Best Industry for Doing Business, Click Here



www.niir.org



Our inexhaustible Client list includes public-sector companies, Corporate Houses, Government undertaking, individual entrepreneurs, NRI, Foreign investors, non-profit organizations and educational institutions from all parts of the World. The list is just a glimpse of our esteemed & satisfied Clients.

Click here to take a look



Select and Choose the Right Business Startup for You

(Instant Online Project Identification and Selection)

Finding the right startup business is one of the most popular subject today. Starting a business is no easy endeavor, but the time, effort, and challenges can be worth it if you succeed. To give yourself the best chance to be successful, take your time to carefully find the right business for you. We, at NPCS, endeavor to make business selection a simple and convenient step for any entrepreneur/startup. Our expert team, by capitalizing on its dexterity and decade's long experience in the field, has created a list of profitable ventures for entrepreneurs who wish to diversify or venture. The list so mentioned is updated regularly to give you a regular dose of new emerging opportunities.

Visit: https://www.entrepreneurindia.co/project-identification



Download Complete List of Project Reports:

Detailed Project Reports

Visit:- https://www.entrepreneurindia.co/complete-project-list

NPCS is manned by engineers, planners, specialists, financial experts, economic analysts and design specialists with extensive experience in the related industries.

Our Market Survey cum Detailed Techno Economic Feasibility Report provides an insight of market in India. The report assesses the market sizing and growth of the Industry. While expanding a current business or while venturing into new business, entrepreneurs are often faced with the dilemma of zeroing in on a suitable product/line.



And before diversifying/venturing into any product, they wish to study the following aspects of the identified product:

- ☐ Good Present/Future Demand
- **□** Export-Import Market Potential
- ☐ Raw Material & Manpower Availability
- ☐ Project Costs and Payback Period

The detailed project report covers all aspect of business, from analyzing the market, confirming availability of various necessities such as Manufacturing Plant, Detailed Project Report, Profile, Business Plan, Industry Trends, Market Research, Survey, Manufacturing Process, Machinery, Raw Materials, Feasibility Study, Investment Opportunities, Cost and Revenue, Plant Economics, Production Schedule,

www.niir.org



Project, Projected Balance Sheets, Profitability Ratios, Break Even Analysis. The DPR (Detailed Project Report) is formulated by highly accomplished and experienced consultants and the market research and analysis are supported by a panel of experts and digitalized data bank. We at NPCS, through our reliable expertise in the project consultancy and market research field, have demystified the situation by putting forward the emerging business

opportunity in India along with its

Working Capital Requirement, uses and applications, Plant

Layout, Project Financials, Process Flow Sheet, Cost of

www.entrepreneurindia.co

business

prospects.....Read more







NIR PROJECT CONSULTANCY SERVICES

106-E, Kamla Nagar, Opp. Mall ST,

New Delhi-110007, India.

Email: npcs.ei@gmail.com, info@entrepreneurindia.co

Tel: +91-11-23843955, 23845654, 23845886

Mobile: +91-9097075054, 8800733955

Fax: +91-11-23845886

Website: www.entrepreneurindia.co, www.niir.org

Take a look at NIR PROJECT CONSULTANCY SERVICES on #StreetView

google-street-view



NIIR PROJECT CONSULTANCY SERVICES

AN ISO 9001: 2015 CERTIFIED COMPANY





Entrepreneurindia





Who are we?

A trusted and leading name in the industry, we have been putting forth exceptionally integrated and comprehensive technical consultancy services. We believe that project consultancy serves as a critical element for the success of your projects. Moreover, we keep in mind that no client is the same and nor are the requirements. Therefore, we ensure uniqueness in every service you avail from us.



- One of the leading reliable names in industrial world for providing the most comprehensive technical consulting services
- We adopt a systematic approach to provide the strong fundamental support needed for the effective delivery of services to our Clients' in India & abroad



We at NPCS want to grow with you by providing solutions scale to suit your new operations and help you reduce risk and give a high return on application investments. We have successfully achieved top-notch quality standards with a high level of customer appreciation resulting in long lasting relation and large amount of referral work through technological breakthrough and innovative concepts. A large number of our Indian, Overseas and NRI Clients have appreciated our expertise for excellence which speaks volumes about our commitment and dedication to every client's success.



We bring deep, functional expertise, but are known for our holistic perspective: we capture value across boundaries and between the silos of any organization. We have proven a multiplier effect from optimizing the sum of the parts, not just the individual pieces. We actively encourage a culture of innovation, which facilitates the development of new technologies and ensures a high quality product.



What do we offer?

- Project Identification
- Detailed Project Reports/Pre-feasibility Reports
- Market Research Reports
- Business Plan
- > Technology Books and Directory
- Industry Trend
- Databases on CD-ROM
- Laboratory Testing Services
- Turnkey Project Consultancy/Solutions
- > Entrepreneur India (An Industrial Monthly Journal)



How are we different?

- > We have two decades long experience in project consultancy and market research field
- We empower our customers with the prerequisite know-how to take sound business decisions
- > We help catalyze business growth by providing distinctive and profound market analysis
- > We serve a wide array of customers, from individual entrepreneurs to Corporations and Foreign Investors
- > We use authentic & reliable sources to ensure business precision



Our Approach

Requirement collection

Thorough analysis of the project

Economic feasibility study of the Project

Market potential survey/research

Report Compilation



Who do we Serve?

- Public-sector Companies
- Corporates
- Government Undertakings
- Individual Entrepreneurs
- ❖ NRI's
- Foreign Investors
- Non-profit Organizations, NBFC's
- Educational Institutions
- ❖ Embassies & Consulates
- Consultancies
- Industry / trade associations



Sectors We Cover

- * Ayurvedic And Herbal Medicines, Herbal Cosmetics
- Alcoholic And Non Alcoholic Beverages, Drinks
- * Adhesives, Industrial Adhesive, Sealants, Glues, Gum
- & Resin
- Activated Carbon & Activated Charcoal
- Aluminium And Aluminium Extrusion Profiles & Sections
- ❖ Bio-fertilizers And Biotechnology
- **❖** Breakfast Snacks And Cereal Food
- * Bicycle Tyres & Tubes, Bicycle Parts, Bicycle Assembling



- **❖** Bamboo And Cane Based Projects
- Building Materials And Construction Projects
- **❖** Biodegradable & Bioplastic Based Projects
- Chemicals (Organic And Inorganic)
- Confectionery, Bakery/Baking And Other Food
- Cereal Processing
- Coconut And Coconut Based Products
- **❖** Cold Storage For Fruits & Vegetables
- Coal & Coal Byproduct



- **❖** Copper & Copper Based Projects
- ❖ Dairy/Milk Processing
- Disinfectants, Pesticides, Insecticides, Mosquito Repellents,
- Electrical, Electronic And Computer based Projects
- Essential Oils, Oils & Fats And Allied
- Engineering Goods
- ❖ Fibre Glass & Float Glass
- **❖** Fast Moving Consumer Goods
- * Food, Bakery, Agro Processing



- Fruits & Vegetables Processing
- Ferro Alloys Based Projects
- Fertilizers & Biofertilizers
- Ginger & Ginger Based Projects
- Herbs And Medicinal Cultivation And Jatropha (Biofuel)
- Hotel & Hospitability Projects
- Hospital Based Projects
- Herbal Based Projects
- Inks, Stationery And Export Industries



- **❖** Infrastructure Projects
- Jute & Jute Based Products
- Leather And Leather Based Projects
- Leisure & Entertainment Based Projects
- Livestock Farming Of Birds & Animals
- Minerals And Minerals
- Maize Processing(Wet Milling) & Maize Based Projects
- Medical Plastics, Disposables Plastic Syringe, Blood Bags
- **❖** Organic Farming, Neem Products Etc.



- Paints, Pigments, Varnish & Lacquer
- ❖ Paper And Paper Board, Paper Recycling Projects
- Printing Inks
- Packaging Based Projects
- Perfumes, Cosmetics And Flavours
- ❖ Power Generation Based Projects & Renewable Energy Based Projects
- Pharmaceuticals And Drugs
- **❖** Plantations, Farming And Cultivations
- **❖** Plastic Film, Plastic Waste And Plastic Compounds
- **❖** Plastic, PVC, PET, HDPE, LDPE Etc.



- **❖** Potato And Potato Based Projects
- Printing And Packaging
- Real Estate, Leisure And Hospitality
- Rubber And Rubber Products
- Soaps And Detergents
- Stationary Products
- Spices And Snacks Food
- Steel & Steel Products
- Textile Auxiliary And Chemicals



- * Township & Residential Complex
- Textiles And Readymade Garments
- Waste Management & Recycling
- Wood & Wood Products
- Water Industry(Packaged Drinking Water & Mineral Water)
- ❖ Wire & Cable





Objective

- To provide forecasts of key parameters which helps to anticipate the industry performance
- To help chart growth trajectory of a business by detailing the factors that affect the industry growth
- To help an entrepreneur/manager in keeping abreast with the changes in the industry
- To evaluate the competitive landscape of the industry by detailing:
 - ☐ Key players with their market shares
 - ☐ Financial comparison of present players



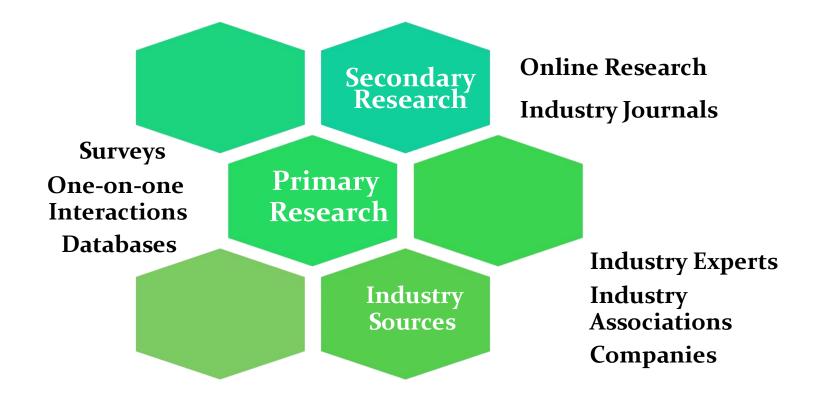
Clientele

- Venturist/Capitalists
- Entrepreneur/Companies
- Industry Researchers
- Investment Funds
- Foreign Investors, NRI's
- Project Consultants/Chartered Accountants
- Banks
- Corporates

Click here for list



Data Sources Data Sources





Scope & Coverage





Our Team Onl 169W

- ☐ Our research team comprises of experts from various financial fields:
- ☐ MBA's
- ☐ Industry Researchers
- Financial Planners
- ☐ Research veterans with decades of experience



Structure of the Report Structure of the Report

- 1. Overview
- 2. Market Analysis
 - 2.1 Growth Drivers
 - **2.2** Emerging Trends in the Industry
 - 2.3 Regulatory Framework
 - 2.4 SWOT Analysis
 - 2.5 Herfindahl-Hirschman Index (HHI)
- 3. Market Forecasts
- 4. Key Players



Structure of the Report Structure of the Report

- 5. Key Financials and Analysis
 - **5.1** Contact Information
 - **5.2** Key Financials
 - **5.3** Financial comparison
- 6. Industry Size & Outlook







NIIR PROJECT CONSULTANCY SERVICES

Entrepreneur India

106-E, Kamla Nagar, Opp. Mall ST,

New Delhi-110007, India.

Email: <u>npcs.ei@gmail.com</u>, <u>info@entrepreneurindia.co</u>

Tel: +91-11-23843955, 23845654, 23845886

Mobile: +91-9097075054, 8800733955

Fax: +91-11-23845886

Website: www.entrepreneurindia.co, www.niir.org

Take a look at NIR PROJECT CONSULTANCY SERVICES on #StreetView

google-street-view



Follow us



> https://www.linkedin.com/company/niir-project-consultancy-services



>https://www.facebook.com/NIIR.ORG



>https://www.youtube.com/user/NIIRproject



>https://twitter.com/npcs_in



https://www.pinterest.com/npcsindia/





For more information, visit us at:

www.niir.org

www.entrepreneurindia.co