

Hemodialysis Blood Tubing

Manufacturing Plant

Opportunities in Business of Bloodline Set for Hemodialysis.








www.niir.org



Introduction

In hospitals, blood tubing is used. The provided blood tube is used to move blood in hemodialysis machines and to monitor blood flow. Our quality inspectors thoroughly inspect each section of the blood tubing to ensure its quality and deliver a flawless collection.





Blood Tubing Sets for Hemodialysis are designed to link a patient to an external device that collects and returns the patient's blood to the dialyzer. Hemodialysis, also spelled hemodialysis or simply dialysis, is a method of purifying a person's blood when their kidneys aren't working properly.





When the kidneys are in a state of kidney failure, this form of dialysis achieves the extracorporeal elimination of waste products such as creatinine and urea as well as free water from the blood. One of renal replaHemodialysis three Blood Tubing therapies is hemodialysis (the other two being kidney transplant and peritoneal



dialysis).
www.entrepreneurindia.co



Apheresis is an alternative procedure for extracorporeal isolation of blood components including plasma or cells. Hemodialysis involves pumping a patient's blood into a dialyzer's blood compartment, exposing it to a partly permeable membrane.





Hemodialysis extracts wastes and water from the body by pumping blood outside the body through a dialyzer, an external filter with a semipermeable membrane. The dialysate runs in the same direction as the blood does.



Uses of Hemodialysis Blood Tubing

Perfect Medical manufactures a dialysis blood line tubing kit that includes arterial and venous lines, as well as an A.V.fistula and a dialyzer.


Arterial Blood Tubing: The part of the tubing set that transfers blood from the patient to the hemodialyzer inlet port is known as arterial blood tubing.





Venous Blood Tubing: This part of the tubing set transports blood back to the heart from the hemodialyzer outlet port.

In transfusion medicine, the use of vinyl plastic blood bags and tubing is beneficial in the collection, packaging, storage, and dispensing of blood components.





In hospitals, blood tubing is used. The provided blood tube is used to move blood in hemodialysis machines and to monitor blood flow. Dialysis is performed using hemodialysis blood tubing sets.





Market Outlook

global demand for The hemodialysis blood tubing sets was estimated at USD 1,733 million in 2020, and is projected to grow at a substantial CAGR of 5.2 percent from 2021 to 2027, reaching about USD 2.5 billion by 2027.



(npcs

End-stage renal disease (ESRD) is becoming more common, which is fueling market development. Furthermore, the rising prevalence of acid-base and electrolyte imbalance in patients with chronic kidney disease is fueling market expansion. The market is divided into detoxification, mineral balance, and other applications



based on clinical use.

www.entrepreneurindia.co

npcs According to recent World Health Organization (WHO) statistics, approximately 2 million people worldwide suffer from end-stage renal disease. The hospital and clinics segment had the highest sales market share by end-user. The growing number of patients with end-stage renal disease in developed economies is to blame for the segment's rise.





Key Players

- 1. Angi Plast Pvt. Ltd.
- 2. Fresenius Kabi India Pvt. Ltd.
- 3. Global Minetec Ltd.
- 4. Hemant Surgical Inds. Ltd.
- 5. Nipro Tube Glass Pvt. Ltd.




Machinery Photographs



Teflon Tube Cutting Machine





Assembly Machine





Inspection Machine



www.entrepreneurindia.co

www.niir.org

0.00

0.00

0.00

0.00

303.05

0.00

0.00

404.06

0.00

0.00

0.00

0.00

303.05

0.00

0.00

404.06

www.niir.org

0.00

0.00

0.00

0.00

0.00

0.00

0.00

0.00

COST OF PROJECT

Existing

0.00

0.00

0.00

0.00

0.00

0.00

0.00

0.00

0.00

0.00

0.00

Proposed

63.00

135.75

133.00

8.00

23.50

10.00

0.00

2.00

12.40

16.41

404.06

Total

63.00 Capital

133.00 Other Type Share Capital

8.00 Reserves & Surplus

10.00 Internal Cash Accruals

Long/Medium Term

2.00 Debentures / Bonds

Unsecured

12.40 Loans/Deposits

16.41

404.06 TOTAL

23.50 Cash Subsidy

0.00 Borrowings

Particulars

Land & Site Development

Plant & Machineries

Motor Vehicles

Equipments

& Exp.

Deposits

Provision for

Contingencies

Exp

Capital

TOTAL

Office Automation

Franchise & Other

Technical Knowhow Fees

Preliminary& Pre-operative

Margin Money - Working

www.entrepreneurindia.co

Exp.

Buildings

www.niir.org

%

0.00

0.00

0.00

0.00

0.00

npcs

				No. of	
		Per		No.of Times	

%

100.00

100.00

100.00

100.00

100.00

Per Share

5.52

8.34

11.08

13.71

16.20

%

0.00

0.00

0.00

0.00

0.00

5.52

8.34

11.08

13.71

16.20

1.00

1.00

1.00

1.00

1.00

Share

0.00

0.00

0.00

0.00

0.00

Per Share

24.00

18.00

12.00

6.00

15.52

23.86

34.94

48.65

EPS

5.52

8.34

11.08

13.71

16.20

1-2

2-3

3-4

4-5

5-6

CEPS

9.44

11.77

14.08

16.34

18.51

Year	D. S. C. R.	Debt / - Deposits Debt

Individ Cumulati Ove

ve

ual

Initial

1-2

2-3

3-4

4-5

5-6

1.39

1.71

2.07

2.48

2.96

1.39

1.54

1.71

1.88

2.06

www.entrepreneurindia.co

rall

(Number of times) (Number of times)

2.06

3.00

1.55

0.75

0.34

0.12

0.00

S

Equity

as-

3.00

1.55

0.75

0.34

0.12

0.00

Total Return

on Net

%

GPM

%

PBT

%

28.09% 17.03% 11.92% 353.22

32.31% 23.46% 15.43% 406.49

35.11% 27.92% 17.94% 464.42

36.96% 31.02% 19.73% 522.36

38.13% 33.17% 20.99% 580.29

Net

Equity Worth Worth

%

1.80

0.95

0.49

0.24

0.10

www.niir.org

er **Ratio**

P/V

%

75.47

%

74.45

%

74.43

74.41

%

74.40

%

1.09

1.18

1.20

1.16

1.09

Net

bution

Contri Ratio

Assets Current

Turnov Ratio

0.91

1.46

2.15

2.97

7.54

Profitability Ratio

PAT

%

51.23%

55.25%

25.59%

www.niir.org

Internal Rate of Return .. (In %age)

Payback Period of the Project is (In Years)

Fixed Assets Coverage Ratio (No. of times)

IRR, PAYBACK and FACR

www.entrepreneurindia.co

Cash BEP (% of Installed Capacity)

Total BEP (% of Installed Capacity)

3.259

2 Years 3 Months



Major Queries/Questions Answered in the Report?

- 1. What is Hemodialysis Blood Tubing Manufacturing industry?
- 2. How has the Hemodialysis Blood Tubing Manufacturing industry performed so far and how will it perform in the coming years?
- 3. What is the Project Feasibility of Hemodialysis Blood Tubing Manufacturing Plant?
- 4. What are the requirements of Working Capital for setting up Hemodialysis Blood Tubing Manufacturing plant?



- 5. What is the structure of the Hemodialysis Blood Tubing Manufacturing Business and who are the key/major players?
- 6. What is the total project cost for setting up Hemodialysis Blood Tubing Manufacturing Business?
- 7. What are the operating costs for setting up Hemodialysis Blood Tubing Manufacturing plant?
- 8. What are the machinery and equipment requirements for setting up Hemodialysis Blood Tubing Manufacturing plant?



- 9. Who are the Suppliers and Manufacturers of Plant & Machinery for setting up Hemodialysis Blood Tubing Manufacturing plant?
- 10. What are the requirements of raw material for setting up Hemodialysis Blood Tubing Manufacturing plant?
- 11. Who are the Suppliers and Manufacturers of Raw materials for setting up Hemodialysis Blood Tubing Manufacturing Business?
- 12. What is the Manufacturing Process of Hemodialysis Blood Tubing?

- 13. What is the total size of land required for setting up Hemodialysis Blood Tubing Manufacturing plant?
 - 14. What will be the income and expenditures for Hemodialysis Blood Tubing Manufacturing Business?
 - 15. What are the Projected Balance Sheets of Hemodialysis Blood Tubing Manufacturing plant?
 - 16. What are the requirement of utilities and overheads for setting up Hemodialysis Blood Tubing Manufacturing plant?
 - 17. What is the Built up Area Requirement and cost for setting up Hemodialysis Blood Tubing Manufacturing Business?

www.entepreneurindia.co



- 18. What are the Personnel (Manpower)
 Requirements for setting up Hemodialysis Blood
 Tubing Manufacturing Business?
- 19. What are Statistics of Import & Export for Hemodialysis Blood Tubing?
- 20. What is the time required to break-even of Hemodialysis Blood Tubing Manufacturing Business?
- 21. What is the Break-Even Analysis of Hemodialysis Blood Tubing Manufacturing plant?
- 22. What are the Project financials of Hemodialysis Blood Tubing Manufacturing Business?



- 23. What are the Profitability Ratios of Hemodialysis Blood Tubing Manufacturing Project?
- 24. What is the Sensitivity Analysis-Price/Volume of Hemodialysis Blood Tubing Manufacturing plant?
- 25. What are the Projected Pay-Back Period and IRR of Hemodialysis Blood Tubing Manufacturing plant?
- 26. What is the Process Flow Sheet Diagram Of Hemodialysis Blood Tubing Manufacturing project?



- 28. What are the Market Opportunities for setting up Hemodialysis Blood Tubing Manufacturing plant?
- 29. What is the Market Study and Assessment for setting up Hemodialysis Blood Tubing Manufacturing Business?
- 30. What is the Plant Layout for setting up Hemodialysis Blood Tubing Manufacturing Business?





1. PROJECT LOCATION

- DISTRICT PROFILE & GEOTECHNICAL SITE CHARACTERIZATION
 - General
 - Location & Geographical Area
 - Physical Characteristics
 - Rainfall
 - Climate
 - Administration
 - Demographics
 - Economy
 - Map
 - Culture and attitudes
 - Transport

www.niir.org

www.entrepreneurindia.co



2. INTRODUCTION

3. HEMODIALYSIS BLOOD TUBING SET

- BLOOD TUBING WITH TRANSDUCER
- FEATURES
- SPECIFICATIONS

4. MARKET SURVEY

- LATEST IN INDIAN DIALYSIS EQUIPMENT MARKET:
- Indian Dialysis Market
 - Causes and Prevalence
 - Treatment Options
 - Disease Management Equipment
 - Local Expansion
 - Foreign Companies in India
 - Conclusion



5. EXPORT & IMPORT: ALL COUNTRIES

- EXPORT: ALL COUNTRIES
- IMPORT: ALL COUNTRIES

6.FINANCIALS & COMPARISON OF MAJOR INDIAN PLAYERS/COMPANIES

- ABOUT FINANCIAL STATEMENTS OF CMIE DATABASE
- PROFITS & APPROPRIATIONS
- Total Liabilities
- Total Assets
- NET CASH FLOW FROM OPERATING ACTIVITIES



SECTION – I

- Name of Company with Contact Details
- Name of Director(S)
- Plant Capacity
- Location of Plant
- Name of Raw Material(S) Consumed With Quantity & Cost

Section – II

- Assets
- Cash Flow
- Cost as %ge of Sales
- Growth in Assets & Liabilities
- Growth in Income & Expenditure
- Income & Expenditure



- Liquidity Ratios
- Profitability Ratio
- Profits
- Return Ratios
- Structure of Assets & Liabilities (%)
- Working Capital & Turnover Ratios
- 7. COMPANY PROFILE OF MAJOR PLAYERS
- 8.EXPORT & IMPORT STATISTICS OF INDIA
 - EXPORT STATISTICS FOR BLOOD TUBING SET
 - IMPORT STATISTICS FOR BLOOD TUBING SET

9.PRESENT MANUFACTURERS



10.SAFETY/QUALITY APPROVALS

- CE MARK, ISO 13485
- DEVICE DESCRIPTION
- RISKS TO HEALTH
- STERILITY
- EXPIRATION DATE TESTING
- LABELING
- Directions for Use
- 11.MANUFACTURING PROCESS
- 12.PROCESS FLOW DIAGRAM
- 13.GLOBAL KIDNEY DIALYSIS EQUIPMENT AND SUPPLIES INDUSTRY

INDES14.BUYER'S LIST

- CONTACT DETAILS OF BUYER'S
- NAME OF DIRECTOR(S)
- CREDIT RATINGS
- PLANT CAPACITY
- COMPANY WISE CONSUMPTION DETAIL OF THE RAW MATERIALS

15.SUPPLIERS OF PLANT & MACHINERY

- 16.SUPPLIERS OF RAW MATERIAL
- 17.PHOTOGRAPHS/IMAGES FOR REFERENCE
 - MACHINERY PHOTOGRAPHS
 - RAW MATERIAL PHOTOGRAPHS
 - PRODUCT PHOTOGRAPHS

18.PLANT LAYOUT



Project Financials

Project at a Glance

Annexure

•	 Assumptions for Profitability workings 	
•	Plant Economics	2
•	Production Schedule	3
•	Land & Building	4
	Factory Land & Building	
	Site Development Evpenses	



•	Plant & Machinery5		
	Indigenous Machineries		
	Other Machineries (Miscellaneous, Laboratory etc		
•	Other Fixed Assets6		
	Furniture & Fixtures		
	Pre-operative and Preliminary Expenses		
	Technical Knowhow		
	Provision of Contingencies		
•	Working Capital Requirement Per Month7		
	Raw Material		
	Packing Material		
	Lab & ETP Chemical Cost		
	Consumable Store		



•	Overheads Required Per Month and Per An Utilities & Overheads (Power, Water an Royalty and Other Charges Selling and Distribution Expenses	
•	Salary and Wages	9
•	Turnover Per Annum	10
•	Share Capital	11
	Equity Capital Preference Share Capital	



- ☐ Annexure 1:: Cost of Project and Means of Finance
- ☐ Annexure 2 :: Profitability and Net Cash Accruals
- Revenue/Income/Realisation
- Expenses/Cost of Products/Services/Items
- Gross Profit
- Financial Charges
- Total Cost of Sales
- Net Profit After Taxes
- Net Cash Accruals



- ☐ Annexure 3 :: Assessment of Working Capital requirements
- Current Assets
- Gross Working Capital
- Current Liabilities
- Net Working Capital
- Working Note for Calculation of Work-in-process
- ☐ Annexure 4 :: Sources and Disposition of Funds



- ☐ Annexure 5 :: Projected Balance Sheets
- ROI (Average of Fixed Assets)
- RONW (Average of Share Capital)
- ROI (Average of Total Assets)
- ☐ Annexure 6 :: Profitability Ratios
- D.S.C.R
- Earnings Per Share (EPS)
- Debt Equity Ratio



- ☐ Annexure 7 :: Break-Even Analysis
- Variable Cost & Expenses
- Semi-Variable/Semi-Fixed Expenses
- Profit Volume Ratio (PVR)
- Fixed Expenses / Cost
- B.E.P



☐ Annexure 8 to 11:: Sensitivity Analysis-Price/Volume

- Resultant N.P.B.T
- Resultant D.S.C.R
- Resultant PV Ratio
- Resultant DER
- Resultant ROI
- Resultant BEP



- ☐ Annexure 12:: Shareholding Pattern and Stake Status
- Equity Capital
- Preference Share Capital
- ☐ Annexure 13:: Quantitative Details-Output/Sales/Stocks
- Determined Capacity P.A of Products/Services
- Achievable Efficiency/Yield % of Products/Services/Items
- Net Usable Load/Capacity of Products/Services/Items
- Expected Sales/ Revenue/ Income of Products/ Services/
 Items



- ☐ Annexure 14 :: Product wise Domestic Sales Realisation
- ☐ Annexure 15 :: Total Raw Material Cost
- ☐ Annexure 16 :: Raw Material Cost per unit
- ☐ Annexure 17 :: Total Lab & ETP Chemical Cost
- ☐ Annexure 18 :: Consumables, Store etc.
- ☐ Annexure 19 :: Packing Material Cost
- ☐ Annexure 20 :: Packing Material Cost Per Unit



- ☐ Annexure 21 :: Employees Expenses
- ☐ Annexure 22 :: Fuel Expenses
- ☐ Annexure 23 :: Power/Electricity Expenses
- ☐ Annexure 24 :: Royalty & Other Charges
- ☐ Annexure 25 :: Repairs & Maintenance Expenses
- ☐ Annexure 26 :: Other Manufacturing Expenses
- ☐ Annexure 27 :: Administration Expenses
- ☐ Annexure 28 :: Selling Expenses



- ☐ Annexure 29 :: Depreciation Charges as per Books (Total)
- ☐ Annexure 30 :: Depreciation Charges as per Books (P & M)
- □ Annexure 31 :: Depreciation Charges as per IT Act WDV (Total)
- □ Annexure 32 :: Depreciation Charges as per IT Act WDV(P & M)
- □ Annexure 33 :: Interest and Repayment Term Loans
- ☐ Annexure 34 :: Tax on Profits
- □ Annexure 35 :: Projected Pay-Back Period and IRR



Reasons for Buying our Report:

- * This report helps you to identify a profitable project for investing or diversifying into by throwing light to crucial areas like industry size, market potential of the product and reasons for investing in the product
- This report provides vital information on the product like it's characteristics and segmentation
- This report helps you market and place the product correctly by identifying the target customer group of the product



- This report helps you understand the viability of the project by disclosing details like machinery required, project costs and snapshot of other project financials
- The report provides a glimpse of government regulations applicable on the industry
- The report provides forecasts of key parameters which helps anticipate the industry performance and make sound business decisions



Our Approach:

- Our research reports broadly cover Indian markets, present analysis, outlook and forecast for a period of five years.
- The market forecasts are developed on the basis of secondary research and are cross-validated through interactions with the industry players
- We use reliable sources of information and databases. And information from such sources is processed by us and included in the report

Scope of the Report

The report titled "Market Survey cum Detailed Techno Economic Feasibility Report on Hemodialysis Blood Tubing." provides an insight into Hemodialysis Blood Tubing market in India with focus on uses and applications, Manufacturing Process, Process Flow Sheets, Plant Layout and Project Financials of Hemodialysis Blood Tubing project. The report assesses the market sizing and growth of the Indian Hemodialysis Blood Tubing Industry. While expanding a current business or while venturing into new business, entrepreneurs are often faced with the dilemma of zeroing in on a suitable product/line. And before diversifying/venturing into any product, they wish to study the following aspects of the identified product: www.entrepreneurindia.co



- Good Present/Future Demand
- Export-Import Market Potential
- Raw Material & Manpower Availability
- Project Costs and Payback Period

We at NPCS, through our reliable expertise in the project consultancy and market research field, have demystified the situation by putting forward the emerging business opportunity in the Hemodialysis Blood Tubing sector in India along with its business prospects. Through this report we have identified Hemodialysis Blood Tubing project as a lucrative investment avenue.



Tags

```
#DetailedProjectReport
                             #businessconsultant
#BusinessPlan
                   #feasibilityReport
                                          #NPCS
#entrepreneurindia #startupbusiness #ProjectReport
#startup #projectconsultancy #businessopportunity
                                 #MedicalDevices
#BloodTube
              #BloodTubingSet
#MedicalDevicesBusiness
                                #MedicalIndustry
#PharmaIndustry #PharmaMarket #PharmaBusiness
#PharmaMarketingOpportunity #PharmaOpportunity
#PharmaProduction
                           #PharmaManufacturing
#pharmaceuticalMarket #pharmaMarketGrowth
```



NIIR PROJECT CONSULTANCY SERVICES (NPCS) can provide Detailed Project Report on Hemodialysis Blood Tubing

See more

Project Reports & Profiles
BOOKS

Market Research Report



Visit us at

www.entrepreneurindia.co

www.niir.org



Take a look at Niir Project Consultancy Services on #Street View

https://goo.gl/VstWkd

Locate us on Google Maps

https://goo.gl/maps/BKkUtq9gevT2



OUR CLIENTS

Our inexhaustible Client list includes publicsector companies, Corporate Houses, Government undertaking, individual entrepreneurs, NRI, Foreign investors, non-profit organizations and educational institutions from all parts of the World. The list is just a glimpse of our esteemed & satisfied Clients.

Click here to take a look https://goo.gl/G3ICjV



Select and Choose the Right Business Startup for You (Instant Online Project Identification and Selection)

Finding the right startup business is one of the most popular subject today. Starting a business is no easy endeavor, but the time, effort, and challenges can be worth it if you succeed. To give yourself the best chance to be successful, take your time to carefully find the right business for you. We, at NPCS, endeavor to make business selection a simple and convenient step for any entrepreneur/startup. Our expert team, by capitalizing on its dexterity and decade's long experience in the field, has created a list of profitable ventures for entrepreneurs who wish to diversify or venture. The list so mentioned is updated regularly to give you a regular dose of new emerging opportunities.

Visit: https://www.entrepreneurindia.co/project-identification

www.niir.org www.entrepreneurindia.co



Download Complete List of Project Reports:

Detailed Project Reports

Visit:- https://www.entrepreneurindia.co/complete-project-list

NPCS is manned by engineers, planners, specialists, financial experts, economic analysts and design specialists with extensive experience in the related industries.

Our Market Survey cum Detailed Techno Economic Feasibility Report provides an insight of market in India. The report assesses the market sizing and growth of the Industry. While expanding a current business or while venturing into new business, entrepreneurs are often faced with the dilemma of zeroing in on a suitable product/line.



And before diversifying/venturing into any product, they wish to study the following aspects of the identified product:

- ☐ Good Present/Future Demand
- ☐ Export-Import Market Potential
- ☐ Raw Material & Manpower Availability
- ☐ Project Costs and Payback Period

Economics, Production Schedule,

The detailed project report covers all aspect of business, from analyzing the market, confirming availability of various necessities such as Manufacturing Plant, Detailed Project Report, Profile, Business Plan, Industry Trends, Market Research, Survey, Manufacturing Process, Machinery, Raw Materials, Feasibility

Study, Investment Opportunities, Cost and Revenue,

www.niir.org



Project, Projected Balance Sheets, Profitability Ratios, Break Even Analysis. The DPR (Detailed Project Report) is formulated by highly accomplished and experienced consultants and the market research and analysis are supported by a panel of experts and digitalized data bank. We at NPCS, through our reliable expertise in the project consultancy and market research field, have demystified the situation by putting forward the emerging business

opportunity in India along with its

Working Capital Requirement, uses and applications, Plant

Layout, Project Financials, Process Flow Sheet, Cost of

www.niir.org

prospects.....Read more

business



Contact us Niir Project Consultancy Services



New Delhi-110007, India.

Email: <u>npcs.ei@gmail.com</u>, <u>info@entrepreneurindia.co</u>

Tel: +91-11-23843955, 23845654, 23845886

Mobile: +91-9097075054, 8800733955

Fax: +91-11-23845886

Website: www.entrepreneurindia.co, www.niir.org

Take a look at NIIR PROJECT CONSULTANCY SERVICES on #StreetView

https://goo.gl/VstWkd





NIIR PROJECT CONSULTANCY SERVICES

AN ISO 9001: 2015 CERTIFIED COMPANY



Who are we?

- One of the leading reliable names in industrial world for providing the most comprehensive technical consulting services
- We adopt a systematic approach to provide the strong fundamental support needed for the effective delivery of services to our Clients' in India & abroad



We at NPCS want to grow with you by providing solutions scale to suit your new operations and help you reduce risk and give a high return on application investments. We have successfully achieved top-notch quality standards with a high level of customer appreciation resulting in long lasting relation and large amount of referral work through technological breakthrough and innovative concepts. A large number of our Indian, Overseas and NRI Clients have appreciated our expertise for excellence which speaks about our commitment volumes dedication to every client's success.



We bring deep, functional expertise, but are known for our holistic perspective: we capture value across boundaries and between the silos of any organization. We have proven a multiplier effect from optimizing the sum of the parts, not just the individual pieces. We actively encourage a culture of innovation, which facilitates the development of new technologies and ensures a high quality product.



What do we offer?

- Project Identification
- Detailed Project Reports/Pre-feasibility Reports
- Market Research Reports
- Business Plan
- > Technology Books and Directory
- Industry Trend
- Databases on CD-ROM
- Laboratory Testing Services
- > Turnkey Project Consultancy/Solutions
- Entrepreneur India (An Industrial Monthly Journal)



How are we different?

- We have two decades long experience in project consultancy and market research field
- We empower our customers with the prerequisite know-how to take sound business decisions
- > We help catalyze business growth by providing distinctive and profound market analysis
- We serve a wide array of customers, from individual entrepreneurs to Corporations and Foreign Investors
- We use authentic & reliable sources to ensure business precision



Our Approach





Who do we Serve?

- Public-sector Companies
- Corporates
- Government Undertakings
- **❖** Individual Entrepreneurs
- ❖ NRI's
- **❖** Foreign Investors
- Non-profit Organizations, NBFC's
- Educational Institutions
- ❖ Embassies & Consulates
- Consultancies
- Industry / trade associations



Sectors We Cover

- * Ayurvedic And Herbal Medicines, Herbal Cosmetics
- Alcoholic And Non Alcoholic Beverages, Drinks
- * Adhesives, Industrial Adhesive, Sealants, Glues, Gum
- & Resin
- * Activated Carbon & Activated Charcoal
- Aluminium And Aluminium Extrusion Profiles & Sections
- * Bio-fertilizers And Biotechnology
- Breakfast Snacks And Cereal Food
- Bicycle Tyres & Tubes, Bicycle Parts, Bicycle Assembling



- Bamboo And Cane Based Projects
- Building Materials And Construction Projects
- **❖** Biodegradable & Bioplastic Based Projects
- Chemicals (Organic And Inorganic)
- Confectionery, Bakery/Baking And Other Food
- Cereal Processing
- Coconut And Coconut Based Products
- **❖** Cold Storage For Fruits & Vegetables
- Coal & Coal Byproduct



- Copper & Copper Based Projects
- Dairy/Milk Processing
- Disinfectants, Pesticides, Insecticides, Mosquito Repellents,
- **❖** Electrical, Electronic And Computer based Projects
- ❖ Essential Oils, Oils & Fats And Allied
- Engineering Goods
- Fibre Glass & Float Glass
- **❖** Fast Moving Consumer Goods
- Food, Bakery, Agro Processing



- Fruits & Vegetables Processing
- Ferro Alloys Based Projects
- Fertilizers & Biofertilizers
- Ginger & Ginger Based Projects
- * Herbs And Medicinal Cultivation And Jatropha (Biofuel)
- Hotel & Hospitability Projects
- Hospital Based Projects
- Herbal Based Projects
- Inks, Stationery And Export Industries



- Infrastructure Projects
- Jute & Jute Based Products
- Leather And Leather Based Projects
- Leisure & Entertainment Based Projects
- **❖** Livestock Farming Of Birds & Animals
- Minerals And Minerals
- Maize Processing(Wet Milling) & Maize Based Projects
- Medical Plastics, Disposables Plastic Syringe, Blood Bags
- **❖** Organic Farming, Neem Products Etc.



Sectors We Cover cont... Sectors Me Cover cont...

- Paints, Pigments, Varnish & Lacquer
- **❖** Paper And Paper Board, Paper Recycling Projects
- Printing Inks
- Packaging Based Projects
- Perfumes, Cosmetics And Flavours
- ❖ Power Generation Based Projects & Renewable Energy Based Projects
- Pharmaceuticals And Drugs
- Plantations, Farming And Cultivations
- **❖ Plastic Film, Plastic Waste And Plastic Compounds**
- **❖** Plastic, PVC, PET, HDPE, LDPE Etc.



- **❖** Potato And Potato Based Projects
- Printing And Packaging
- * Real Estate, Leisure And Hospitality
- Rubber And Rubber Products
- Soaps And Detergents
- Stationary Products
- Spices And Snacks Food
- Steel & Steel Products
- Textile Auxiliary And Chemicals





- Township & Residential Complex
- Textiles And Readymade Garments
- Waste Management & Recycling
- Wood & Wood Products
- Water Industry(Packaged Drinking Water & Mineral Water)
- Wire & Cable



MARKET RESEARCH REPORT



Objective

- To get a detailed scenario of the industry along with its structure and classification
- To provide a comprehensive analysis of the industry by covering aspects like:
 - ☐ Growth drivers of the industry
 - ☐ Latest market trends
 - ☐ Insights on regulatory framework
 - ☐ SWOT Analysis
 - ☐ Demand-Supply Situation
 - ☐ Foreign Trade
 - ☐ Porters 5 Forces Analysis



Objective

- To provide forecasts of key parameters which helps to anticipate the industry performance
- To help chart growth trajectory of a business by detailing the factors that affect the industry growth
- To help an entrepreneur/manager in keeping abreast with the changes in the industry
- To evaluate the competitive landscape of the industry by detailing:
 - ☐ Key players with their market shares
 - ☐ Financial comparison of present players



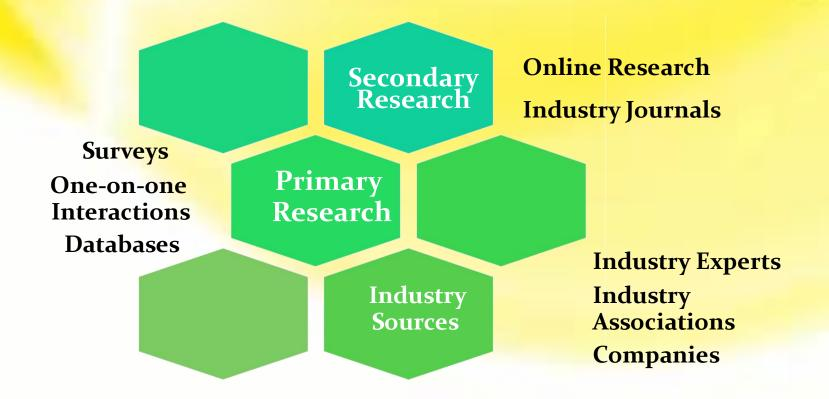
Clientele

- Venturist/Capitalists
- Entrepreneur/Companies
- Industry Researchers
- Investment Funds
- Foreign Investors, NRI's
- Project Consultants/Chartered Accountants
- Banks
- Corporates

Click here for list



Data Sources Data Sources





Scope & Coverage





Our Team

- ☐ Our research team comprises of experts from various financial fields:
- ☐ MBA's
- ☐ Industry Researchers
- ☐ Financial Planners
- ☐ Research veterans with decades of experience



Structure of the Report Structure of the Report

- 1. Overview
- 2. Market Analysis
 - 2.1 Growth Drivers
 - **2.2** Emerging Trends in the Industry
 - 2.3 Regulatory Framework
 - 2.4 SWOT Analysis
 - 2.5 Herfindahl-Hirschman Index (HHI)
- 3. Market Forecasts
- 4. Key Players



Structure of the Report Structure of the Report

- 5. Key Financials and Analysis
 - **5.1** Contact Information
 - **5.2** Key Financials
 - **5.3** Financial comparison
- 6. Industry Size & Outlook



Take a look at NIIR PROJECT CONSULTANCY SERVICES on #Street View

https://goo.gl/VstWkd





Contact us Niir Project Consultancy Services

106-E, Kamla Nagar, Opp. Mall ST,

New Delhi-110007, India.

Email: npcs.ei@gmail.com, info@entrepreneurindia.co

Tel: +91-11-23843955, 23845654, 23845886

Mobile: +91-9097075054, 8800733955

Fax: +91-11-23845886

Website: www.entrepreneurindia.co, www.niir.org

Take a look at NIIR PROJECT CONSULTANCY SERVICES on #StreetView

https://goo.gl/VstWkd





Follow us



https://www.linkedin.com/company/niir-project-consultancy-services



>https://www.facebook.com/NIIR.ORG



>https://www.youtube.com/user/NIIRproject



>https://twitter.com/npcs_in



https://www.pinterest.com/npcsindia/

