

Business Opportunities in Production of

Chocolate & Confectionery

(Milk Chocolate, Dark Chocolate, White Chocolate, Orange & Tangy

Flavour Toffee, Citric Flavoured Candies & Chocolate Wafers)



Introduction

Chocolate confectionery includes any solid or semi-solid food primarily made of chocolate or cocoa with or without the inclusion of fruits or nuts, as well as food made by wrapping, coating, or encasing sugar confectionery in chocolate, but excludes fried, filled, or flavoured with chocolate biscuits, chocolate ice cream, and baked chocolate confectionery.





The chocolate and confectionery products industry has always experienced major demand fluctuations. Chocolate goods are typically seasonal in nature, with demand peaking during the holidays. Chocolate and confectionery items appeal to people of all ages because of their appealing look and colour.





Moreover, a number of market developments have had an influence. Varieties of products have gained popularity in recent years as a result of their delicious taste and longer shelf life. Chocolate is used in a variety of foods, including milkshakes, candy bars, cookies, and cereals.





Chocolate is a commodity that necessitates a number of steps to manufacture. Harvesting coca, grinding coca into cocoa beans, and shipping the cocoa beans to the manufacturing facility are all part of the operation.





Benefits Chocolate Confectionery

The more advantages there are, the higher the cocoa content, as in dark chocolate. Dark chocolate can also contain less fat and sugar, but read the label carefully. The following are some of the advantages of eating chocolate:





- 1. Decreased cholesterol levels
- 2. Guarding against cognitive loss
- 3. Lowering the risk of heart disease and stroke

Chocolate is sold in the form of chocolate bars, which are available in dark, milk, and white chocolate variants.





Other ingredients, such as almonds, raisins, or crisped rice, are mixed into chocolate bars that are mainly chocolate. Chocolate is used in a wide range of bars, which usually include a number confectionary ingredients (such as nougat, wafers, caramel, nuts, and so on).





Market Outlook

In 2016, the global chocolate confectionery market was worth USD 123.7 billion, and it is projected to expand at a CAGR of 2.5 percent over the next five years. The global chocolate confectionery market will benefit from the decrease in cocoa bean prices.





Furthermore, chocolate confectionery manufacturers engage in a variety of marketing and promotional campaigns to raise product awareness within their target end-user groups. The Global Chocolate Confectionery Industry weighs the competitive environment and the excellent market using the most successful of both primary and secondary research.





The lifestyles, tastes, and desires of consumers are constantly changing. This has resulted in confectionery innovation, which is driving market growth. The confectionery industry is one of the fastest growing in the world. Confections are usually low in nutrients and high in calories.





Key Players

- 1.Ambriona Cacao Blends Pvt. Ltd.
- 2.Candico (I) Ltd.
- 3.Cocoa Products & Beverages Ltd.
- 4.Dugar Overseas Pvt. Ltd.
- 5.Dukes Consumer Care Ltd.



- Gandour India Food Processing Pvt.
 Ltd.
- 7. Global Consumer Products Pvt. Ltd.
- 8. Inbisco India Pvt. Ltd.
- 9. Joyco India Pvt. Ltd.

www.entrepreneurindia.co

www.niir.org




Machinery Photographs



Chocolate Tempering Machine





Chocolate Refiner/Conche

www.entrepreneurindia.co





Chocolate Storage Tank



0.00

0.00

0.00

0.00

0.00

0.00

503.44 503.44

671.26 671.26

npcs

167.81

0.00

0.00

0.00

0.00

0.00

0.00

0.00

www.niir.org

MEANS OF FINANCE

0.00

0.00

0.00

0.00

0.00

0.00

0.00

0.00

COST OF PROJECT

Particulars

Land & Site Development

Plant & Machineries

Motor Vehicles

Equipments

& Exp.

Deposits

Capital

TOTAL

Office Automation

Franchise & Other

Preliminary& Pre-

operative Exp

Provision for

Contingencies

Technical Knowhow Fees

Margin Money - Working

www.entrepreneurindia.co

Exp.

Buildings

Existing Proposed

60.00

149.30

249.80

12.00

32.50

20.00

0.00

5.00

23.50

119.16

671.26

119.16

671.26 TOTAL

0.00

0.00

0.00

0.00

0.00

0.00

0.00

0.00

0.00

0.00

0.00

Total

249.80 Capital

12.00 Reserves & Surplus

20.00 Internal Cash Accruals

5.00 Debentures / Bonds

Unsecured

23.50 Loans/Deposits

Long/Medium Term

32.50 Cash Subsidy

0.00 Borrowings

										www.niir.org		
Year	Annualised		Book Value	Debt	Dividend	Retained Earnings		Payout	Probable Market Price	P/E Ratio	Yield Price/ Book Value	
	EPS CEPS		Per Share		Per Share	Per Share				No.of Times		
	•	•	•	•	,	%	•	%			%	
1-2	6.18	9.92	16.18	24.00	0.00	100.00	6.18	0.00	6.18	1.00	0.00	
2-3	8.93	12.19	25.11	18.00	0.00	100.00	8.93	0.00	8.93	1.00	0.00	
3-4	11.67	14.51	36.78	12.00	0.00	100.00	11.67	0.00	11.67	1.00	0.00	
4-5	14.34	16.81	51.12	6.00	0.00	100.00	14.34	0.00	14.34	1.00	0.00	
5-6	16.90	19.06	68.01	0.00	0.00	100.00	16.90	0.00	16.90	1.00	0.00	

www.entrepreneurindia.co

1.00 0.00

										NO		1	www.niir.	.org
Year	D. S. C. R.			Debt / - Deposi ts Debt	Equity as- i Equity	Net	Total Return Profitability Ratio on Net Worth						Assets Turnove r Ratio	
		Cumulati ve	Overall					GPM	PBT	PAT	Net Contri bution	P/V Ratio		
	(Number of times)			(Number of times)		%	%	%	%	%		%		
Initial				3.00	3.00									
1-2	1.45	1.45		1.48	1.48	3.16		9.21%	5.49%	3.85%	777.64	28.88	2.42	1.15
2-3	1.76	1.60		0.72	0.72	1.97			7.24%		730.42	23.25	2.54	1.30
3-4	2.12	1.76	2.12	0.33	0.33	1.30		11.20%	8.48%	5.46%	830.56	23.13 %	2.55	1.47
4-5	2.55	1.93		0.12	0.12	0.91		11.73%	9.36%	5.96%	930.69	23.04 %	2.49	1.66
5-6	3.05	2.12		0.00	0.00	0.66		12.08%	9.99%	6.32%	1030.8 3	22.97 %	2.38	2.11

www.entrepreneurindia.co

BEP

BEP - Maximum Utilisation Year

Cash BEP (% of Installed Capacity)

Total BEP (% of Installed Capacity)

IRR, PAYBACK and FACR

Internal Rate of Return .. (In %age)

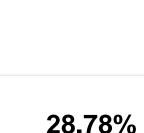
www.entrepreneurindia.co

Fixed Assets Coverage Ratio (No. of times)

Payback Period of the Project is (In Years)



2 Years 3 Months



50.15%

53.67%

14.180



1. What is Chocolate Confectionery Plant Manufacturing industry?

- 2. How has the Chocolate Confectionery Plant Manufacturing industry performed so far and how will it perform in the coming years?
- 3. What is the Project Feasibility of Chocolate Confectionery Plant Manufacturing Plant?



- 4. What are the requirements of Working Capital for setting up Chocolate Confectionery Plant Manufacturing plant?
- 5. What is the structure of the Chocolate Confectionery Plant Manufacturing Business and who are the key/major players?
- 6. What is the total project cost for setting up Chocolate Confectionery Plant Manufacturing Business?



- 7. What are the operating costs for setting up Chocolate Confectionery Plant Manufacturing plant?
- 8. What are the machinery and equipment requirements for setting up Chocolate Confectionery Plant Manufacturing plant?
- 9. Who are the Suppliers and Manufacturers of Plant & Machinery for setting up Chocolate Confectionery Plant Manufacturing plant?





- 10. What are the requirements of raw material for setting up Chocolate Confectionery Plant Manufacturing plant?
- 11. Who are the Suppliers and Manufacturers of Raw materials for setting up Chocolate Confectionery Plant Manufacturing Business?
- 12. What is the Manufacturing Process of Chocolate Confectionery Plant?



- 13. What is the total size of land required for setting up Chocolate Confectionery Plant Manufacturing plant?
- 14. What will be the income and expenditures for Chocolate Confectionery Plant Manufacturing Business?
- 15. What are the Projected Balance Sheets of Chocolate Confectionery Plant Manufacturing plant?





- 17. What is the Built up Area Requirement and cost for setting up Chocolate Confectionery Plant Manufacturing Business?
- 18. What are the Personnel (Manpower) Requirements for setting up Chocolate Confectionery Plant Manufacturing Business?





19. What are Statistics of Import & Export for Chocolate Confectionery Plant?

20. What is the time required to breakeven of Chocolate Confectionery Plant Manufacturing Business?

21.What is the Break-Even Analysis of Chocolate Confectionery Plant Manufacturing plant?





22. What are the Project financials of Chocolate Confectionery Plant Manufacturing Business?

- 23. What are the Profitability Ratios of Chocolate Confectionery Plant Manufacturing Project?
- 24. What is the Sensitivity Analysis-Price/Volume of Chocolate Confectionery Plant Manufacturing plant?

www.entrepreneurindia.co



- 25. What are the Projected Pay-Back Period and IRR of Chocolate Confectionery Plant Manufacturing plant?
- 26. What is the Process Flow Sheet Diagram Of Chocolate Confectionery Plant Manufacturing project?
- 27. What are the Market Opportunities for setting up Chocolate Confectionery Plant Manufacturing plant?

www.entrepreneurindia.co



28. What is the Market Study and Assessment for setting up Chocolate Confectionery Plant Manufacturing Business?

29. What is the Plant Layout for setting up Chocolate Confectionery Plant Manufacturing Business?





Table of Contents of the Project Report



1.PROJECT LOCATION

- DISTRICT PROFILE & GEOTECHNICAL SITE CHARACTERIZATION
 - General
 - Physical Characteristics
 - Map
 - Culture & Languages
 - Climate & Rainfall
 - Transportation and Communications
 - Forest
 - Economy & Industry

2.INTRODUCTION

www.entrepreneurindia.co



3. HISTORY OF PRODUCTS

- 4. COMPOSITION PRODUCTS
 - CHOCOLATE
 - CANDY
 - Toffee

5. TYPES OF PRODUCT

- CHOCOLATE
- CANDY AND TOFFEE
- CHOCOLATE WAFERS
- 6. USES OF PRODUCTS

OF



. HEALTH BENEFIT **PRODUCTS**

OF

CHOCOLATES

CANDY & TOFFEE

CHOCOLATE WAFERS

8.B.I.S. SPECIFICATIONS

IS 1163 (1992): CHOCOLATES [FAD 6: STIMULANT FOODS

IS 11730 (1986): GLOSSARY OF TERMS FOR COCOA, CHOCOLATE AND ITS PRODUCTS [FAD 6: STIMULANT Foods]

IS 9095 (1979): Protein Chewy Candy [FAD 16: Food grains, Starches and Ready to Eat Foods]

www.entrepreneurindia.co



9. MARKET SURVEY

- CHOCOLATE MARKET
 - Newly Emerging
 Indicators
 - Market Summary
 - Key Players
 - Chocolates-Demand: Past & Future
 - Market Structure
 - Product Variation
 - Lead Players
 - Leading Brands



CONFECTIONERY MARKET

- Newly Emerging Indicators
- Current Scenario
- Confectionery- Demand: Past & Future
- Market Structure
- Product Variation
- Lead Players & Alliances
- Leading Brands
- Major Players in the Indian Confectionery Industry
- Investment Trends



- CHOCOLATE WAFER MARKET
- COVID-19 WILL HAVE A
 POSITIVE IMPACT
- TOP LEADING MANUFACTURES
- 10.EXPORT & IMPORT: ALL COUNTRIES
 - EXPORT: ALL COUNTRIES
 - IMPORT: ALL COUNTRIES
 - 1.FINANCIALS & COMPARISON OF MAJOR INDIAN PLAYERS/COMPANIES
 - ABOUT FINANCIAL STATEMENTS OF CMIE DATABASE
 - PROFITS & APPROPRIATIONS



- TOTAL LIABILITIES
- TOTAL ASSETS
- NET CASH FLOW FROM OPERATING ACTIVITIES
 - SECTION I
 - Name of Company with Contact Details
 - Name of Director(S)
 - Plant Capacity
 - Location of Plant
 - Name of Raw Material(S)
 Consumed with Quantity
 & Cost



- SECTION II
- Assets
- · Cash Flow
- Cost as %ge of Sales
- Growth in Assets & Liabilities
- Growth in Income & Expenditure
- Income & Expenditure
- Liabilities
- Liquidity Ratios
- Profitability Ratio
- **Profits**
- Return Ratios
- Structure of Assets & Liabilities (%)



12.COMPANY PROFILE OF MAJOR PLAYERS

13.EXPORT & IMPORT STATISTICS OF INDIA

1.EXPORT STATISTICS ON CHOCOLATE

2.Import Statistics Chocolate

3.EXPORT STATISTICS ON CHOCOLATE WAFER

ON

4.IMPORT STATISTICS ON CHOCOLATE WAFER

5.EXPORT STATISTICS ON TOFFEE & CANDY

6.IMPORT STATISTICS ON TOFFEE & CANDY



14.PRESENT MANUFACTURERS 15.COMPOSITION & DIFFERENT CONTENTS OF CHOCOLATES PRODUCTS

- COMPOSITION OF PRODUCTS
- MINERAL ELEMENT CONTENT OF CHOCOLATE PRODUCTS
- AMINO ACID CONTENT OF CHOCOLATE PRODUCTS
- VITAMIN CONTENT OF CHOCOLATE PRODUCTS
- TOCOPHEROLS OF CHOCOLATE PRODUCTS



16.NUTRITIONAL PROPERTIES OF CHOCOLATES PRODUCTS

- WHITE CHOCOLATE
- DARK CHOCOLATE
- CHOCOLATE FLAVOR
- CHOCOLATE WAFERS
- ORANGE FLAVOR TOFFEE
- Mango Tangy Flavor
 Toffee



17.FORMULATIONS PRODUCT

OF

- MILK CHOCOLATES
- COATING CHOCOLATE
- COUVERTURE CHOCOLATE
- DARK CHOCOLATES
- CHOCOLATE TOFFEE
- WHITE CHOCOLATE
- CITRIC FLAVOURED CANDIES
- ORANGE FLAVOR TOFFEE
- CHOCOLATE WAFERS
- CHOCOLATE CARAMELS



18.CHOCOLATE
MANUFACTURING PROCESS

19.PROCESS FLOW DIAGRAM

20.TOFFEE MANUFACTURING PROCESS

21.PROCESS FLOW DIAGRAM

22.CANDY MANUFACTURING PROCESS

23.PROCESS FLOW DIAGRAM

24.WAFERS MANUFACTURING PROCESS

- RAW MATERIALS
- STEP BY STEP PROCESS



25.PROCESS FLOW DIAGRAM

26.SUPPLIERS OF PLANT & MACHINERY

27.SUPPLIERS OF RAW MATERIAL

28.PHOTOGRAPHS/IMAGES FOR REFERENCE

- MACHINERIES FOR CHOCOLATE PLANT
- RAW MATERIAL PHOTOGRAPHS
- PRODUCT PHOTOGRAPHS

29.PLANT LAYOUT



Project Financials

P	roj	ect	at	a	Glance

Annexure

•	Assumptions for Profitability workings	
•	Plant Economics	2
•	Production Schedule	3
•	Land & Building	4
	Factory Land & Building	
	Site Development Expenses	





	Plant & Machinery5 Indigenous Machineries				
	Other Machineries (Miscellaneous, Laboratory etc				
•	Other Fixed Assets6				
	Furniture & Fixtures				
	Pre-operative and Preliminary Expenses				
	Technical Knowhow				
	Provision of Contingencies				
•	Working Capital Requirement Per Month7				
	Raw Material				
	Packing Material				
	Lab & ETP Chemical Cost				

Consumable Store



•	Overheads Required Per Month and Per Annum8
	Utilities & Overheads (Power, Water and Fuel Expenses etc.)
	Royalty and Other Charges
	Selling and Distribution Expenses

- Salary and Wages9
- Turnover Per Annum10
- Share Capital.....11

Equity Capital Preference Share Capital



- ☐ Annexure 1:: Cost of Project and Means of Finance
- ☐ Annexure 2 :: Profitability and Net Cash Accruals
- Revenue/Income/Realisation
- Expenses/Cost of Products/Services/Items
- Gross Profit
- Financial Charges
- Total Cost of Sales
- Net Profit After Taxes
- Net Cash Accruals





- ☐ Annexure 3 :: Assessment of Working Capital requirements
- Current Assets
- Gross Working Capital
- Current Liabilities
- Net Working Capital
- Working Note for Calculation of Work-in-process
- ☐ Annexure 4 :: Sources and Disposition of Funds





- ☐ Annexure 5 :: Projected Balance Sheets
- ROI (Average of Fixed Assets)
- RONW (Average of Share Capital)
- ROI (Average of Total Assets)
- ☐ Annexure 6 :: Profitability Ratios
- D.S.C.R
- Earnings Per Share (EPS)
- Debt Equity Ratio





- ☐ Annexure 7 :: Break-Even Analysis
- Variable Cost & Expenses
- Semi-Variable/Semi-Fixed Expenses
- Profit Volume Ratio (PVR)
- Fixed Expenses / Cost
- B.E.P





☐ Annexure 8 to 11:: Sensitivity Analysis-Price/Volume

- Resultant N.P.B.T
- Resultant D.S.C.R
- Resultant PV Ratio
- Resultant DER
- Resultant ROI
- Resultant BEP





- ☐ Annexure 12 :: Shareholding Pattern and Stake Status
- Equity Capital
- Preference Share Capital
- ☐ Annexure 13 :: Quantitative Details-Output/Sales/Stocks
- Determined Capacity P.A of Products/Services
- Achievable Efficiency/Yield % of Products/Services/Items
- Net Usable Load/Capacity of Products/Services/Items
- Expected Sales/ Revenue/ Income of Products/ Services/ Items





- ☐ Annexure 14 :: Product wise Domestic Sales Realisation
- ☐ Annexure 15 :: Total Raw Material Cost
- ☐ Annexure 16 :: Raw Material Cost per unit
- □ Annexure 17 :: Total Lab & ETP Chemical Cost
- ☐ Annexure 18 :: Consumables, Store etc.
- ☐ Annexure 19 :: Packing Material Cost
- ☐ Annexure 20 :: Packing Material Cost Per Unit





- ☐ Annexure 21 :: Employees Expenses
- ☐ Annexure 22 :: Fuel Expenses
- ☐ Annexure 23 :: Power/Electricity Expenses
- ☐ Annexure 24 :: Royalty & Other Charges
- ☐ Annexure 25 :: Repairs & Maintenance Expenses
- ☐ Annexure 26 :: Other Manufacturing Expenses
- ☐ Annexure 27 :: Administration Expenses
- ☐ Annexure 28 :: Selling Expenses



- □ Annexure 29 :: Depreciation Charges as per Books (Total)
- □ Annexure 30 :: Depreciation Charges as per Books (P & M)
- ☐ Annexure 31 :: Depreciation Charges as per IT Act WDV (Total)
- □ Annexure 32 :: Depreciation Charges as per IT Act WDV(P & M)
- □ Annexure 33 :: Interest and Repayment Term Loans
- □ Annexure 34 :: Tax on Profits
- ☐ Annexure 35 :: Projected Pay-Back Period and IRR



Reasons for Buying our Report:

- This report helps you to identify a profitable project for investing or diversifying into by throwing light to crucial areas like industry size, market potential of the product and reasons for investing in the product
- This report provides vital information on the product like it's characteristics and segmentation
- This report helps you market and place the product correctly by identifying the target customer group of the product



- * This report helps you understand the viability of the project by disclosing details like machinery required, project costs and snapshot of other project financials
- The report provides a glimpse of government regulations applicable on the industry
- The report provides forecasts of key parameters which helps anticipate the industry performance and make sound business decisions





Our Approach:

- Our research reports broadly cover Indian markets, present analysis, outlook and forecast for a period of five years.
- The market forecasts are developed on the basis of secondary research and are cross-validated through interactions with the industry players
- We use reliable sources of information and databases. And information from such sources is processed by us and included in the report

Scope of the Report

The report titled "Market Survey cum Detailed Techno Economic Feasibility Report on Chocolate Confectionery (Milk Chocolate, Dark Chocolate, White Chocolate, Orange & Tangy Flavour Toffee, Citric Flavoured Candies & Chocolate Wafers)." provides an insight into Chocolate Confectionery Plant (Milk Chocolate, Dark Chocolate, White Chocolate, Orange & Tangy Flavour Toffee, Citric Flavoured Candies & Chocolate Wafers) market in India with focus on uses and applications, Manufacturing Process, Process Flow Sheets, Plant Layout and Project Financials of Chocolate Confectionery Plant (Milk Chocolate, Dark Chocolate, White Chocolate, Orange & Tangy Flavour Toffee, Citric Flavoured Candies & Chocolate Wafers) project. The report assesses the market sizing and growth of the Indian Chocolate Confectionery Plant (Milk Chocolate, Dark Chocolate, White Chocolate, Orange & Tangy Flavour Toffee, Citric Flavoured Candies & Chocolate Wafers) Industry. While expanding a current business or while venturing into new business, entrepreneurs are often faced with the dilemma of zeroing in on a suitable product/line. And before diversifying/venturing into any product, they wish to study the following aspects of the identified product:



- Good Present/Future Demand
- Export-Import Market Potential
- Raw Material & Manpower Availability
- Project Costs and Payback Period

as a lucrative investment avenue.

and market research field, have demystified the situation by putting forward the emerging business opportunity in the Chocolate Confectionery Plant (Milk Chocolate, Dark Chocolate, White Chocolate, Orange & Tangy Flavour Toffee, Citric Flavoured Candies & Chocolate Wafers) sector in India along with its business prospects. Through this report we have identified Chocolate Confectionery Plant (Milk Chocolate, Dark Chocolate, White Chocolate, Orange & Tangy Flavour Toffee, Citric Flavoured Candies & Chocolate Wafers) project

We at NPCS, through our reliable expertise in the project consultancy

www.niir.org



Tags

#BusinessPlan **#DetailedProjectReport** #businessconsultant #feasibilityReport #NPCS #entrepreneurindia #startupbusiness **#ProjectReport** #projectconsultancy #startup **#businessopportunity #ChocolateConfectionery #ConfectioneryBusiness #ConfectioneryProduction #chocolate #ConfectioneryManufacturing #ConfectioneryMarket** #foodindustry #chocolatemarket #chocolateIndustry **#Confectionery**

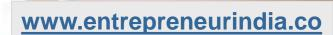




NIR PROJECT CONSULTANCY SERVICES (NPCS)
can provide Detailed Project Report on
Chocolate Confectionery Plant (Milk
Chocolate, Dark Chocolate, White
Chocolate, Orange & Tangy Flavour
Toffee, Citric Flavoured Candies &
Chocolate Wafers)

See more

Project Reports & Profiles
BOOKS
Market Research Report





Visit us at

www.entrepreneurindia.co

www.niir.org



Take a look at Niir Project Consultancy Services on #Street View https://goo.gl/VstWkd

Locate us on Google Maps

https://goo.gl/maps/BKkUtq9gevT2



OUR CLIENTS

Our inexhaustible Client list includes public-sector companies, Corporate Houses, Government undertaking, individual entrepreneurs, NRI, Foreign investors, non-profit organizations and educational institutions from all parts of the World. The list is just a glimpse of our esteemed & satisfied Clients.

Click here to take a look https://goo.gl/G3ICjV



Select and Choose the Right Business Startup for You (Instant Online Project Identification and Selection)

Finding the right startup business is one of the most popular subject today. Starting a business is no easy endeavor, but the time, effort, and challenges can be worth it if you succeed. To give yourself the best chance to be successful, take your time to carefully find the right business for you. We, at NPCS, endeavor to make business selection a simple and convenient step for any entrepreneur/startup. Our expert team, by capitalizing on its dexterity and decade's long experience in the field, has created a list of profitable ventures for entrepreneurs who wish to diversify or venture. The list so mentioned is updated regularly to give you a regular dose of new emerging opportunities.

Visit: https://www.entrepreneurindia.co/project-identification

www.niir.org www.entrepreneurindia.co



Download Complete List of Project Reports:

Detailed Project Reports

Visit:- https://www.entrepreneurindia.co/complete-project-list

NPCS is manned by engineers, planners, specialists, financial experts, economic analysts and design specialists with extensive experience in the related industries.

Our Market Survey cum Detailed Techno Economic Feasibility Report provides an insight of market in India. The report assesses the market sizing and growth of the Industry. While expanding a current business or while venturing into new business, entrepreneurs are often faced with the dilemma of zeroing in on a suitable product/line.



And before diversifying/venturing into any product, they wish to study the following aspects of the identified product:

- ☐ Good Present/Future Demand
- **□** Export-Import Market Potential
- ☐ Raw Material & Manpower Availability
- ☐ Project Costs and Payback Period

Economics, Production Schedule,

The detailed project report covers all aspect of business, from analyzing the market, confirming availability of various necessities such as Manufacturing Plant, Detailed Project Report, Profile, Business Plan, Industry Trends, Market Research, Survey, Manufacturing Process, Machinery, Raw Materials, Feasibility Study, Investment Opportunities, Cost and Revenue, Plant

www.niir.org



Project, Projected Balance Sheets, Profitability Ratios, Break Even Analysis. The DPR (Detailed Project Report) is formulated by highly accomplished and experienced consultants and the market research and analysis are supported by a panel of experts and digitalized data bank. We at NPCS, through our reliable expertise in the project consultancy and market research field, have demystified the situation by putting forward the emerging business

opportunity in India along with its

Working Capital Requirement, uses and applications, Plant

Layout, Project Financials, Process Flow Sheet, Cost of

www.niir.org

prospects.....Read more

www.entrepreneurindia.co

business



Contact us NIIR PROJECT CONSULTANCY SERVICES

106-E, Kamla Nagar, Opp. Mall ST,

New Delhi-110007, India.

Email: <u>npcs.ei@gmail.com</u>, <u>info@entrepreneurindia.co</u>

Tel: +91-11-23843955, 23845654, 23845886

Mobile: +91-9097075054, 8800733955

Fax: +91-11-23845886

Website: www.entrepreneurindia.co, www.niir.org

Take a look at NIR PROJECT CONSULTANCY SERVICES on #StreetView

https://goo.gl/VstWkd



NIIR PROJECT CONSULTANCY SERVICES

AN ISO 9001: 2015 CERTIFIED COMPANY

www.niir.org



Who are we?

- One of the leading reliable names in industrial world for providing the most comprehensive technical consulting services
- We adopt a systematic approach to provide the strong fundamental support needed for the effective delivery of services to our Clients' in India & abroad





We at NPCS want to grow with you by providing solutions scale to suit your new operations and help you reduce risk and give a high return on application investments. We have successfully achieved top-notch quality standards with a high level of customer appreciation resulting in long lasting relation and large amount of referral work through technological breakthrough and innovative concepts. A large number of our Indian, Overseas and NRI Clients have appreciated our expertise for excellence which speaks volumes about our commitment and dedication to every client's success.



We bring deep, functional expertise, but are known for our holistic perspective: we capture value across boundaries and between the silos of any organization. We have proven a multiplier effect from optimizing the sum of the parts, not just the individual pieces. We actively encourage a culture of innovation, which facilitates the development of new technologies and ensures a high quality product.





What do we offer?

- Project Identification
- Detailed Project Reports/Pre-feasibility Reports
- Market Research Reports
- Business Plan
- > Technology Books and Directory
- Industry Trend
- Databases on CD-ROM
- **Laboratory Testing Services**
- > Turnkey Project Consultancy/Solutions
- Entrepreneur India (An Industrial Monthly Journal)



How are we different?

- We have two decades long experience in project consultancy and market research field
- We empower our customers with the prerequisite know-how to take sound business decisions
- We help catalyze business growth by providing distinctive and profound market analysis
- We serve a wide array of customers, from individual entrepreneurs to Corporations and Foreign Investors
- We use authentic & reliable sources to ensure business precision



Our Approach

Requirement collection

Thorough analysis of the project

Economic feasibility study of the Project

Market potential survey/research

Report Compilation



Who do we Serve?

- Public-sector Companies
- Corporates
- Government Undertakings
- Individual Entrepreneurs
- ❖ NRI's
- **❖** Foreign Investors
- **❖** Non-profit Organizations, NBFC's
- Educational Institutions
- Embassies & Consulates
- Consultancies
- Industry / trade associations



Sectors We Cover

- Ayurvedic And Herbal Medicines, Herbal Cosmetics
- * Alcoholic And Non Alcoholic Beverages, Drinks
- * Adhesives, Industrial Adhesive, Sealants, Glues, Gum
- & Resin
- Activated Carbon & Activated Charcoal
- ❖ Aluminium And Aluminium Extrusion Profiles & Sections,
- Bio-fertilizers And Biotechnology
- Breakfast Snacks And Cereal Food
- **❖** Bicycle Tyres & Tubes, Bicycle Parts, Bicycle Assembling



Sectors We Cover Cont...

Sectors We Cover cont..

- ***** Bamboo And Cane Based Projects
- **❖** Building Materials And Construction Projects
- **❖** Biodegradable & Bioplastic Based Projects
- Chemicals (Organic And Inorganic)
- Confectionery, Bakery/Baking And Other Food
- Cereal Processing
- Coconut And Coconut Based Products
- Cold Storage For Fruits & Vegetables
- Coal & Coal Byproduct





Sectors We Cover cont...

Sectors We Cover cont..

- Copper & Copper Based Projects
- Dairy/Milk Processing
- ❖ Disinfectants, Pesticides, Insecticides, Mosquito Repellents,
- Electrical, Electronic And Computer based Projects
- Essential Oils, Oils & Fats And Allied
- Engineering Goods
- Fibre Glass & Float Glass
- Fast Moving Consumer Goods
- Food, Bakery, Agro Processing





Sectors We Cover cont...

Sectors We Cover cont.

- Fruits & Vegetables Processing
- Ferro Alloys Based Projects
- Fertilizers & Biofertilizers
- Ginger & Ginger Based Projects
- Herbs And Medicinal Cultivation And Jatropha (Biofuel)
- Hotel & Hospitability Projects
- Hospital Based Projects
- Herbal Based Projects
- **❖ Inks, Stationery And Export Industries**



Sectors We Cover cont...

Sectors We Cover cont..

- Infrastructure Projects
- **❖** Jute & Jute Based Products
- Leather And Leather Based Projects
- Leisure & Entertainment Based Projects
- **❖** Livestock Farming Of Birds & Animals
- Minerals And Minerals
- Maize Processing(Wet Milling) & Maize Based Projects
- Medical Plastics, Disposables Plastic Syringe, Blood Bags
- Organic Farming, Neem Products Etc.





Sectors We Cover Cont...

Sectors We Cover cont..

- Paints, Pigments, Varnish & Lacquer
- * Paper And Paper Board, Paper Recycling Projects
- Printing Inks
- Packaging Based Projects
- **❖** Perfumes, Cosmetics And Flavours
- ❖ Power Generation Based Projects & Renewable Energy Based Projects
- Pharmaceuticals And Drugs
- Plantations, Farming And Cultivations
- **❖ Plastic Film, Plastic Waste And Plastic Compounds**
- **❖** Plastic, PVC, PET, HDPE, LDPE Etc.



Sectors We Cover Cont...

Sectors We Cover cont.

- Potato And Potato Based Projects
- Printing And Packaging
- Real Estate, Leisure And Hospitality
- Rubber And Rubber Products
- Soaps And Detergents
- Stationary Products
- Spices And Snacks Food
- Steel & Steel Products
- * Textile Auxiliary And Chemicals





Sectors We Cover cont... Sectors Me Cover cont...

- Township & Residential Complex
- * Textiles And Readymade Garments
- **❖** Waste Management & Recycling
- **❖** Wood & Wood Products
- ❖ Water Industry(Packaged Drinking Water & Mineral Water)
- ❖ Wire & Cable





Market Research Report





Objective

- To get a detailed scenario of the industry along with its structure and classification
- To provide a comprehensive analysis of the industry by covering aspects like:
 - ☐ Growth drivers of the industry
 - ☐ Latest market trends
 - ☐ Insights on regulatory framework
 - ☐ SWOT Analysis
 - ☐ Demand-Supply Situation
 - ☐ Foreign Trade
 - ☐ Porters 5 Forces Analysis





- To provide forecasts of key parameters which helps to anticipate the industry performance
- To help chart growth trajectory of a business by detailing the factors that affect the industry growth
- To help an entrepreneur/manager in keeping abreast with the changes in the industry
- To evaluate the competitive landscape of the industry by detailing:
 - ☐ Key players with their market shares
 - ☐ Financial comparison of present players



Clientele

- Venturist/Capitalists
- Entrepreneur/Companies
- Industry Researchers
- Investment Funds
- Foreign Investors, NRI's
- Project Consultants/Chartered Accountants
- Banks
- Corporates

Click here for list



Data Sources Data Sources

Secondary Research

Online Research Industry Journals

One-on-one Interactions Databases

Surveys

Primary Research

> Industry Sources

Industry Experts
Industry
Associations
Companies

www.niir.org





www.niir.org



Our Team

- ☐ Our research team comprises of experts from various financial fields:
- ☐ MBA's
- ☐ Industry Researchers
- Financial Planners
- ☐ Research veterans with decades of experience



Structure of the Report

Structure of the Report

- 1. Overview
- 2. Market Analysis
 - 2.1 Growth Drivers
 - 2.2 Emerging Trends in the Industry
 - 2.3 Regulatory Framework
 - 2.4 SWOT Analysis
 - 2.5 Herfindahl-Hirschman Index (HHI)
- 3. Market Forecasts
- 4. Key Players



Structure of the Report Structure of the Report


- 5. Key Financials and Analysis
 - **5.1** Contact Information
 - **5.2** Key Financials
 - 5.3 Financial comparison
- 6. Industry Size & Outlook





Take a look at NIIR PROJECT CONSULTANCY SERVICES on #Street View

https://goo.gl/VstWkd





Contact us NIIR PROJECT CONSULTANCY SERVICES

106-E, Kamla Nagar, Opp. Mall ST,

New Delhi-110007, India.

Email: npcs.ei@gmail.com, info@entrepreneurindia.co

Tel: +91-11-23843955, 23845654, 23845886

Mobile: +91-9097075054, 8800733955

Fax: +91-11-23845886

Website: www.entrepreneurindia.co, www.niir.org

Take a look at NIIR PROJECT CONSULTANCY SERVICES on #StreetView

https://goo.gl/VstWkd



Follow us



> https://www.linkedin.com/company/niir-project-consultancy-services



>https://www.facebook.com/NIIR.ORG



>https://www.youtube.com/user/NIIRproject



>https://twitter.com/npcs_in



https://www.pinterest.com/npcsindia/





For more information, visit us at:

www.niir.org