

Startup Business Opportunities in

Hydrated Lime (Calcium hydroxide)

Production from Limestone

(Calcium Carbonate)



Profit-Making Industry for

Entrepreneurs, Startups





Introduction



Limestone may be a sedimentary rock. It forms predominantly on the ocean floor wherever material wealthy in <u>calcium carbonate</u> ('calcareous' material) accumulates. This calcareous material could also be organic, chemical or detrital in origin.

Hydrated lime (calcium hydroxide) could be a dry, colorless crystalline powder manufactured by treating calcium oxide (quicklime) with water, in a process called "slaking." Also known as slack lime, builders lime or pickling lime, lime is used in the production of mortars, plasters, cements, paints, vulcanite products, petrochemicals, and within the tanning of leather.

Related Projects: - Chemicals (Organic, Inorganic, Industrial) Projects



A more recent development for hydrated lime use is in environmental applications. Here, hydrated lime, a mild alkali, is used for the removal of acid gases in coal-fired energy plants, cement mills, glassmakers and incinerators. However, the largest single use of hydrated lime remains steel manufacturing, wherever it's used to remove impurities. Hydrated lime is additionally used to turn out different metals. In construction, the dominant use of hydrated lime is in soil stabilization for roads, stuff dams, airfields, and building foundations. Hydrated lime is used to raise the ph of acidic soils. This can be conjointly referred to as soil "sweetening"





Lime is calcium-containing inorganic compound, within which oxides and hydroxides are predominate. Primarily, lime has two differing types similar to lime and quicklime. Hydrated lime is available in dry powder kind, is less caustic as compared to fluxing lime. It is created by hydrating or adding water throughout the manufacturing method, also known as slaking. Hydrated lime is used in ground or powdered type. In term of applications, hydrated lime is used in science operations for refining and extraction of metals from mineral ores; in agricultural fields as a soil conditioner for ph balancing; and in the manufacturing of cement, clinker, plasters and connected additive materials for concrete. Further, hydrated lime is used as a softener in water-treatment processes. Further, it's used as a reagent in flue gas treatment during the desulphurization method and as a chemical additive for the manufacturing of paper, glass and processed leather products.



Types of Hydrated Lime

Normal hydrated Lime

Normal hydrated lime product are only partly hydrated and/or workability. Additional additives and/or long soak period are needed for these product to perform effectively in building applications. A minimum of a 24hours soak period is required before type N dolomitic hydrated lime will be used acceptably for masonry or plaster applications. High calcium hydrated lime product usually are classified as type N hydrates because of their poor water retention. ASTMC270 (mortar for unit masonry) state that if a Portland cement/lime mix contains Type N hydrated lime, the blender must show through performance or testing that the Type N product isn't detrimental to the soundness of the mortar.

Related Books: - Chemical Technology (Organic, Inorganic, Industrial),

Fine Chemicals



Special Hydrated Lime

Special hydrated lime product are a combination of calcium and magnesium hydroxides. Type S hydrated lime products are characterized by their chemical purity, high level of hydration and water retention. In building applications, kind S hydrated lime product have high hydration levels and controlled malleability (water retention). This allows for minimal soak periods prior to application. Though there are some high calcium kind S hydrated lime product, most building applications utilize Type S dolomitic hydrated lime.





Method of Producing Hydrated Lime

Method of producing a hydrated lime. The process hydrates quicklime in conjunction with standard means of hydrating lime. The resulting hydrated lime has highly reduced contents of calcium oxide and magnesium oxide. The hydrated lime has little to no remaining reactivity when placed in contact with water after the process. The hydrated lime can is with stoichiometric volumes of water as required to fully hydrate the quicklime and water mixture as well as with volumes beyond the calculated stoichiometry with some potential for remaining water left after the process without the potential for lime putty or a wet hydrate as the result.

Related Videos: Chemicals (Organic, Inorganic, Industrial)





Some of Industrial Uses of Hydrated Lime Are:

- ➤ Manufacturing of <u>Bleaching Powder</u>.
- > Process Water Demineralization
- > Waste Water Neutralization.
- > Neutralization of Acidic effluents
- > Fluxing or Clarifying.
- > Drying of mud or sludge.
- > Stabilization of hazardous waste.
- Dehairing of Hides in Tanneries.
- > Flue gas Desulphurization
- ➤ Calcium Hypochlorite Bleaching of <u>Paper</u> pulp.





Uses & Applications

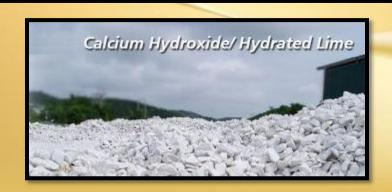
Hydrated Lime, which is an extremely versatile chemical, is that the most widely used and lowest cost alkali in the world. Major applications are listed over the page. Lime isn't toxic to workers and users, neither is air borne dust particles harmful to the public. After the minerals process business, lime's greatest use is for environmental cleanup of water, waste water, air and solid wastes. It's additionally used for water softening and clarification. In waste water treatment of sewage effluents, lime removes phosphorus and nitrogen. It additionally kills bacteria. Lime absorbs and neutralizes sulfur oxides from industrial stack gases, thereby beneficiating air quality.





Hydrated lime is used in mortar, plasters, cements, lime <u>paints</u>, medicine and in agriculture to "sweeten" the acid soil. It's also utilized in ammonia recovery, in gas manufacture, disinfectant, water softening, and purification of juice in cane sugar industry, manufacture of India <u>rubber</u> products, water paints, petrochemicals, and calcium chemicals like bleaching powder. Hydrated lime is used in curing of <u>leather</u>, in <u>paper</u> and as buffer and neutralizing agent.

Hydrated lime is also used as flux in metallurgy, in specialized lubricant, as a bonding agent, as a filler, in refractory etc. it's extensively utilized in building <u>construction</u> as cementing material and plasticizer.





In <u>agriculture</u>, hydrated lime supplies calcium and metal as plant nutrients. It's additionally employed in main road construction and for soil stabilization, as a filler and ant stripping agent in asphalt. For water treatment soda, steel, and pulp-paper manufacture and for a range of alternative industrial applications, hydrated lime finds an honest market.

Market Research Reports: Market Research Reports, India and Global Industry Analysis, Market Trends, Market Insight, Market structure, Market Outlook, Indian Industry Size, Share, Trends, Analysis and Forecasts report, Sector Growth Driver, Company Profiles





Hydrated lime is used as a <u>disinfectant</u>, buffer and neutralizing agent. In food business, it's a food additive and a shell-forming agent in poultry and snail farming. It is also used to manufacture rayon's, calcium hypochlorite bleaches, phosphate chemicals, citric acid, glycerine, polypropene oxide and for controlling acidity.

Hydrated lime finds good and extensive use within the production of non-ferrous metals similar to lead, uranium, zinc, silver, copper and gold. In <u>aluminium</u> smelting and production of high-grade steel, hydrated lime additionally plays an important role as an input.

hydrated lime are widely used in floatation or recovery of many non-ferrous ores, in particular <u>copper</u> ore floatation in which lime acts as a depressant (settling aid) and maintains proper alkalinity within the floatation circuit.



Market Outlook

Global Hydrated Lime Market Dynamics

Mining activities involve the refining of mineral ores in pure metal type to generate sludge effluents, which are released in water sources. These water resources, require effective water treatment that successively creates lucrative growth opportunities for hydrous lime producers, because of the application of hydrated lime as a reagent for effluent treatment processes. Existing mandatory environment management rules enforced by governments for achieving zero hazardous material discharge in natural water resources are expected to be the prime factor supporting this growth.





Precipitate calcium carbonate (PCC), made by hydrated lime, is an innovative product that finds a wide range of application within the production of paper, paint, <u>plastic</u>, rubber, ink, etc. PPC's ability to replace high-cost impact modifiers in polymers is, in turn, driving its consumption in plastic industries PVC plastisols, polysulfides, urethanes, and silicones. Thus, the demand for precipitated calcium carbonate is completely impacting on the world hydrated lime market throughout the forecast amount. The growing use of hydrated lime in various application, specifically in the agriculture, chemical, plastic, and mining industries are expected to drive the demand for the worldwide hydrated lime market.





The national demand estimate for hydrated lime in excess of 100,000 MT per annum and the estimated total supply figure is less than 35,000 MT per annum with most of the demand been met through importation. The global hydrated lime market size will grow by 31.24 MMT during 2018-2022. In terms of value, the global lime market is anticipated to expand at a CAGR of ~ 6% during the forecast period, and reach a value of US\$ ~65.4 Bn by 2027.

Projects- Project Reports & Profiles

The global lime market is being driven by the growing <u>construction</u> industry across the world. The construction sector is quickly growing, especially within the developing economies, like <u>India</u> and China. The growth is aided by the growing population and therefore the rising economies of the countries.



The region is witnessing growing construction activities to cater to the housing demand of the population. Recent policies in the United States concerning anti-dumping tariffs and therefore the new regulations in China are affecting the steel industry, which might also support the lime market growth.

Lime is a chemical manufactured from calcium carbonate rocks such as limestone (CaCO3) and dolomite (CaCO3*MgCO3). Lime can be segregated, more specifically, into quicklime, which is calcium oxide (CaO) or calciummagnesium oxide (Ca*MgO), and slaked lime (also called hydrated lime), which is produced by mixing its oxide forms with water.





Lime is utilized as a chemical reagent in the production of several compounds, including calcium carbide, sodium alkali, citric acid, cyanided, petrochemicals, magnesia, and propylene glycol glycerin. These chemicals, in turn, are used in the production of consumer goods such as glues, <u>soaps</u>, sugar cubes, and leather products. Limestone, calcium gypsum, and magnesium hydroxide are substitutes for lime, which can be employed in various applications such as fluxing, agriculture, and sulfur removal. Furthermore, environment-related concerns about pollutants such as sulfur dioxide, carbon dioxide, and <u>nitrogen oxides</u> emitted during the production of lime are projected to hamper the global lime market.





High Demand for Lime in Metallurgical Applications

The <u>steel</u> industry could be a major consumer of lime. Around 50% of the whole production of lime is consumed within the metal manufacturing business. Lime is used as a flux for removing impurities similar to silica, phosphorus, and sulfur. Industrial production of lime helps succeed quality <u>steel</u>, primarily in terms of purity required in trendy steel applications.

Lime plays an important role within the production of non-<u>ferrous</u> metals as well. Lime are often utilized to treat copper ore; extract uranium; and recover gold as well as silver. Lime is used in producing alumina and magnesia to manufacture <u>aluminum</u> and magnesium, respectively.





Thus, increasing demand for <u>steel</u> and different metals from automotive and other manufacturing industries across the globe, as well as developing economies such as China, India, and Brazil, is anticipated to drive the demand for lime to be used in metallurgical applications throughout the forecast period





Key Players

The global hydrated lime market expected to be fragmented throughout the forecast period. Some of the market participants identified across the value chain of the global hydrated lime market include Graymont Limited, Lhoist, SIBELCO, and NIKI Chemical industries, McGean-Rohco Inc., KIMTAS, CARMEUSE, Boral Limited, Omya Australia Pty Ltd. and United States Lime & Minerals, Inc., among others.



Machinery Photographs



BELT CONVEYOR



CRUSHER





STORAGE TANK




Project at a Glance

COST C	MEANS OF FINANCE						
						Propose	
Particulars	Existing	Proposed	Total	Particulars	Existing	d	Total
Land & Site							
Development Exp.	0.00	320.00	320.00	Capital	0.00	471.98	471.98
Buildings	0.00	790.00	790.00	Share Premium	0.00	0.00	0.00
				Other Type Share			
Plant & Machineries	0.00	241.30	241.30	Capital	0.00	0.00	0.00
Motor Vehicles	0.00	30.00	30.00	Reserves & Surplus	0.00	0.00	0.00
Office Automation							
Equipments	0.00	259.00	259.00	Cash Subsidy	0.00	0.00	0.00
Technical Knowhow				Internal Cash			
Fees & Exp.	0.00	50.00	50.00	Accruals	0.00	0.00	0.00
Franchise & Other				Long/Medium Term			1415.9
Deposits	0.00	0.00	0.00	Borrowings	0.00	1415.93	3
Preliminary& Pre-							
operative Exp	0.00	10.00	10.00	Debentures / Bonds	0.00	0.00	0.00
Provision for				Unsecured			
Contingencies	0.00	22.00	22.00	Loans/Deposits	0.00	0.00	0.00
Margin Money -							
Working Capital	0.00	165.61	165.61				

1887.9

1 TOTAL



TOTAL

0.00 1887.91

Project at a Glance

Year	Annu	ıalised	Book Value	Debt	Divide nd	Retai Earni		Payou t	Probabl e Market Price	P/E Ratio	Yield Price/ Book Value
	EDC	OFDC	D. (Per	D 01	1		11100	No.of	
	EPS	CEPS			Share	Per Sl				Times	
	USD	USD	USD	USD	USD	%	USD	%	USD		%
			523.7	2400.0			513.7				
1-2	513.73	839.67	3	0	0.00	100.00	3	0.00	513.73	1.00	0.00
			1405.	1800.0			882.1				
2-3	882.16	1171.83	89	0	0.00	100.00	6	0.00	882.16	1.00	0.00
	1233.1		2639.	1200.0			1233.				
3-4	3	1490.92	02	0	0.00	100.00	13	0.00	1233.13	1.00	0.00
	1561.0		4200.				1561.				
4-5	9	1790.80	10	600.00	0.00	100.00	09	0.00	1561.09	1.00	0.00
	1863.2		6063.				1863.				
5-6	7	2068.26	38	0.00	0.00	100.00	27	0.00	1863.27	1.00	0.00



Turno

ver

Ratio

2.20

2.35

2.33

2.22

2.07

Assets Curre

nt

Ratio

0.99

1.27

1.64

2.08

3.30

Profitability Ratio

PAT

%

%

%

8.25

%

9.28

%

9.97

%

Net

ibutio n

4.58 2532, 47.86

59

6.74 2938. 47.59

50

90

30

70

3357, 47,59

3777. 47.59

4196. 47.58

Contr Ratio

P/V

%

%

%

%

%

%

PBT

%

6.95%

10.51

%

12.97

%

14.65

%

15.76

%

Pro	ject	at a	Glance
-----	------	------	---------------

its

Debt

(Number of

times)

3.00

1.59

0.75

0.33

0.12

0.00

3.00

1.59

0.75

0.33

0.12

0.00

v as-

Depos Equit Worth

У

Net

%

2.42

1.36

0.79

0.47

0.29

n on

Net

Wort

h

%

GPM

%

12.6

5%

15.1

6%

16.8

0%

17.8

6%

18.5

0%

Proj	ect	at	a	Glance	

Year D. S. C. R. Debt Equit Total Retur

all

Indivi Cumul Over

ative

(Number of times)

1.26

1.45

1.66

1.88

2.11

www.entrepreneurindia.co

2.11

dual

1.26

1.66

2.13

2.66

5-6 3.28

Initi

al

2

2-

3

3-

4

4-5

1-

Pro j	ect	at	a	Glance

www.niir.org

64.50%

66.81%

28.22%

7.835

Project at a Glance

BEP	
BEP - Maximum Utilisation Year	

Cash BEP (% of Installed Capacity)

Total BEP (% of Installed Capacity)

IRR, PAYBACK and FACR

Internal Rate of Return .. (In %age)

Payback Period of the Project is (In Years) Fixed Assets Coverage Ratio (No. of times)

2 Years 3 Months







Major Queries/Questions Answered in the Report?

- 1. What is Hydrated Lime Production from Limestone industry?
- 2. How has the Hydrated Lime Production from Limestone industry performed so far and how will it perform in the coming years?
- 3. What is the Project Feasibility of Hydrated Lime Production from Limestone Plant?
- 4. What are the requirements of Working Capital for setting up Hydrated Lime Production from Limestone plant?



- 5. What is the structure of the Hydrated Lime Production from Limestone Business and who are the key/major players?
- 6. What is the total project cost for setting up Hydrated Lime Production from Limestone Business?
- 7. What are the operating costs for setting up Hydrated Lime Production from Limestone plant?
- 8. What are the machinery and equipment requirements for setting up Hydrated Lime Production from Limestone plant?



- 9. Who are the Suppliers and Manufacturers of Plant & Machinery for setting up Hydrated Lime Production from Limestone plant?
- 10. What are the requirements of raw material for setting up Hydrated Lime Production from Limestone plant?
- 11. Who are the Suppliers and Manufacturers of Raw materials for setting up Hydrated Lime Production from Limestone Business?
- 12. What is the Process of Hydrated Lime Production from Limestone?

- 13. What is the total size of land required for setting up Hydrated Lime Production from Limestone plant?
- 14. What will be the income and expenditures for Hydrated Lime Production from Limestone Business?
- 15. What are the Projected Balance Sheets of Hydrated Lime Production from Limestone plant?
- 16. What are the requirement of utilities and overheads for setting up Hydrated Lime Production from Limestone plant?
- 17. What is the Built up Area Requirement and cost for setting up Hydrated Lime Production from Limestone Business?

www.niir.org

- 18. What are the Personnel (Manpower)
 Requirements for setting up Hydrated Lime
 Production from Limestone Business?
- 19. What are Statistics of Import & Export for Hydrated Lime Production from Limestone?
- 20. What is the time required to break-even of Hydrated Lime Production from Limestone Business?
- 21. What is the Break-Even Analysis of Hydrated Lime Production from Limestone plant?
- 22. What are the Project financials of Hydrated Lime Production from Limestone Business?



- 23. What are the Profitability Ratios of Hydrated Lime Production from Limestone Project?
- 24. What is the Sensitivity Analysis-Price/Volume of Hydrated Lime Production from Limestone plant?
- 25. What are the Projected Pay-Back Period and IRR of Hydrated Lime Production from Limestone plant?
- 26. What is the Process Flow Sheet Diagram of Hydrated Lime Production from Limestone project?

- npcs
 - 27. What are the Market Opportunities for setting up Hydrated Lime Production from Limestone plant?
 - 28. What is the Market Study and Assessment for setting up Hydrated Lime Production from Limestone Business?
 - 29. What is the Plant Layout for setting up Hydrated Lime Production from Limestone Business?



Table of Contents of the Project Report



1 PROJECT LOCATION

- 1.1. DISTRICT PROFILE & GEOTECHNICAL SITE CHARACTERIZATION
- 1.1.1. General
- 1.1.2. Federal Capital Territory (FCT)
- 1.1.3. Map of Abuja
- 1.1.4. Map of Nigeria
- 1.1.5. Vegetation
- 1.1.6. Administration
- 1.1.7. Climate
- 1.1.8. Economy and infrastructure
- 1.1.9. Transportation
- 2. INTRODUCTION
- 3. DIFFERENCE BETWEEN LIME, QUICK LIME AND HYDRATED LIME
- 4. LIME CYCLE



5.	USES & APPLICATIONS
5.1.	USES
5.2.	APPLICATIONS
6.	PROPERTIES OF HYDRATED LIME
7.	GRADES OF HYDRATED LIME
8.	MARKET SURVEY
8.1.	MARKET DYNAMICS
8.2.	BASED ON END-USE APPLICATIONS
8.3.	REGIONAL OUTLOOK
8.4.	KEY PLAYERS
8.5.	HYDRATED LIME PRODUCTION IN NIGERIA
9.	TYPES OF HYDRATED LIME
9.1.	NORMAL HYDRATED LIME
9.2.	SPECIAL HYDRATED LIME



10. 10.1. 10.2.	PHYSICO-CHEMICAL ASPECTS OF HYDRATION CHEMICAL REACTIONS PHYSICAL PROCESSES	
11.	CLASSIFICATION OF LIMESTONE	
12. 12.1. 12.2.	PHYSICAL AND CHEMICAL PROPERTIES OF LIMESTONE PHYSICAL PROPERTIES CHEMICAL PROPERTIES	
13.	COMPOSITION OF HYDRATED LIME	
14.	MANUFACTURING PROCESS	
15.	PROCESS FLOW DIAGRAM	
16.	MACHINERY DETAILS	



17.	DESIGN OF HYDRATING PLANT
18.	HANDLING AND STORAGE OF HYDRATED LIME
18.1.	BAGGED HYDRATE
18.2.	BULK HYDRATE
18.3.	CONVEYING AND DOSING
19.	PROCESS EMISSIONS & CONTROLS
19.1.	EMISSIONS
19.2.	CONTROLS
20.	SUPPLIERS OF RAW MATERIAL

SUPPLIERS OF PLANT & MACHINERY

21.



22. Pl	HOTOGRAPH	S/IMAGES	FOR RE	EFERENCES
--------	-----------	----------	--------	------------------

- 22.1. PRODUCT PHOTOGRAPHS
- 22.2. MACHINERY PHOTOGRAPHS
- 22.3. RAW MATERIAL PHOTOGRAPHS
- 23. PLANT LAYOUT
- 24. QUOTATION OF PLANT, MACHINERY AND EQUIPMENTS FROM SUPPLIER



Project Financials

•	Project at a Glance	Annexure
•	Assumptions for Profitability workings	1
•	Plant Economics	2
•	Production Schedule	3
•	Land & Building	4
	Factory Land & Building Site Development Expenses	

	Plant & Machinery5 Indigenous Machineries
	Other Machineries (Miscellaneous, Laboratory etc.)
•	Other Fixed Assets6 Furniture & Fixtures
	Pre-operative and Preliminary Expenses
	Technical Knowhow
	Provision of Contingencies
•	Working Capital Requirement Per Month7 Raw Material
	Packing Material
	Lab & ETP Chemical Cost
	Consumable Store



•	Overheads Required Per Month and Per Annum
•	Salary and Wages9
•	Turnover Per Annum10
•	Share Capital11
	Equity Capital Preference Share Capital



- Annexure 1:: Cost of Project and Means of Finance
- Annexure 2 :: Profitability and Net Cash Accruals
- Revenue/Income/Realisation
- Expenses/Cost of Products/Services/Items
- Gross Profit
- Financial Charges
- Total Cost of Sales
- Net Profit After Taxes
- Net Cash Accruals



- Annexure 3 :: Assessment of Working Capital requirements
- Current Assets
- Gross Working Capital
- Current Liabilities
- Net Working Capital
- Working Note for Calculation of Work-in-process
- Annexure 4 :: Sources and Disposition of Funds



- Annexure 5 :: Projected Balance Sheets
- ROI (Average of Fixed Assets)
- RONW (Average of Share Capital)
- ROI (Average of Total Assets)
- Annexure 6 :: Profitability Ratios
- D.S.C.R
- Earnings Per Share (EPS)
- Debt Equity Ratio



• Annexure 7 :: Break-Even Analysis

- Variable Cost & Expenses
- Semi-Variable/Semi-Fixed Expenses
- Profit Volume Ratio (PVR)
- Fixed Expenses / Cost
- B.E.P



• Annexure 8 to 11 :: Sensitivity Analysis-Price/Volume

- Resultant N.P.B.T
- Resultant D.S.C.R
- Resultant PV Ratio
- Resultant DER
- Resultant ROI
- Resultant BEP



- Annexure 12 :: Shareholding Pattern and Stake Status
- Equity Capital
- Preference Share Capital
- Annexure 13 :: Quantitative Details-Output/Sales/Stocks
- Determined Capacity P.A of Products/Services
- Achievable Efficiency/Yield % of Products/Services/Items
- Net Usable Load/Capacity of Products/Services/Items
- Expected Sales/ Revenue/ Income of Products/ Services/
 Items



• Annexure 14 :: Product wise Domestic Sales

Realisation

- Annexure 15 :: Total Raw Material Cost
- Annexure 16 :: Raw Material Cost per unit
- Annexure 17 :: Total Lab & ETP Chemical Cost
- Annexure 18 :: Consumables, Store etc.
- Annexure 19 :: Packing Material Cost
- Annexure 20 :: Packing Material Cost Per Unit



•	Annexure 21	**	Employees Expenses
---	-------------	----	---------------------------

- Annexure 22 :: Fuel Expenses
- Annexure 23 :: Power/Electricity Expenses
- Annexure 24 :: Royalty & Other Charges
- Annexure 25 :: Repairs & Maintenance Expenses
- Annexure 26 :: Other Manufacturing Expenses
- Annexure 27 :: Administration Expenses
- Annexure 28 :: Selling Expenses



- Annexure 29 :: Depreciation Charges as per Books (Total)
- Annexure 30 :: Depreciation Charges as per Books (P & M)
- Annexure 31 :: Depreciation Charges as per IT Act WDV (Total)
- Annexure 32 :: Depreciation Charges as per IT Act WDV (P & M)
- Annexure 33 :: Interest and Repayment Term Loans
- Annexure 34 :: Tax on Profits
- Annexure 35 :: Projected Pay-Back Period and IRR



Reasons for Buying our Report:

- This report helps you to identify a profitable project for investing or diversifying into by throwing light to crucial areas like industry size, market potential of the product and reasons for investing in the product
- This report provides vital information on the product like it's characteristics and segmentation
- This report helps you market and place the product correctly by identifying the target customer group of the product



- This report helps you understand the viability of the project by disclosing details like machinery required, project costs and snapshot of other project financials
- The report provides a glimpse of government regulations applicable on the industry
- The report provides forecasts of key parameters which helps to anticipate the industry performance and make sound business decisions



Our Approach:

- Our research reports broadly cover Indian markets, present analysis, outlook and forecast for a period of five years.
- The market forecasts are developed on the basis of secondary research and are cross-validated through interactions with the industry players
- We use reliable sources of information and databases. And information from such sources is processed by us and included in the report

Scope of the Report

The report titled "Market Survey cum Detailed Techno Economic Feasibility Report on Hydrated Lime Production from Limestone." provides an insight into Hydrated Lime Production from Limestone market in India with focus on uses and applications, Manufacturing Process, Process Flow Sheets, Plant Layout and Project Financials of Hydrated Lime Production from Limestone project. The report assesses the market sizing and growth of the Indian Hydrated Lime Production from Limestone Industry. While expanding a current business or while venturing into new business, entrepreneurs are often faced with the dilemma of zeroing in on a suitable product/line. And before diversifying/venturing into any product, they wish to study the following aspects of the identified product:





- Good Present/Future Demand
- Export-Import Market Potential
- Raw Material & Manpower Availability
- Project Costs and Payback Period

We at NPCS, through our reliable expertise in the project consultancy and market research field, have demystified the situation by putting forward the emerging business opportunity in the Hydrated Lime Production from Limestone sector in India along with its business prospects. Through this report we have identified Hydrated Lime Production from Limestone project as a lucrative investment avenue.



Tags

```
#HydratedLime #Limepowder #calciumhydroxide #Limeindustry
#limebusiness #LimeStoneProduction #limestoneproject
#DetailedProjectReport #businessconsultant #BusinessPlan
#feasibilityReport #NPCS #industrialproject #entrepreneurindia
#startupbusiness #startupbusinessideas #QuickLime #chemicalindustry
```

www.entrepreneurindia.co



NIIR PROJECT CONSULTANCY SERVICES (NPCS) can provide Detailed Project Report on Hydrated Lime Production from Limestone

See more

Project Reports & Profiles BOOKS



Visit us at

www.entrepreneurindia.co

www.niir.org



Take a look at Niir Project Consultancy Services on #Street View

https://goo.gl/VstWkd

Locate us on

Google Maps

https://goo.gl/maps/BKkUtq9gevT2



OUR CLIENTS

Our inexhaustible Client list includes public-sector companies, Corporate Houses, Government undertaking, individual entrepreneurs, NRI, Foreign investors, non-profit organizations and educational institutions from all parts of the World. The list is just a glimpse of our esteemed & satisfied Clients.

Click here to take a look https://goo.gl/G3ICjV



Select and Choose the Right Business Startup for You

(Instant Online Project Identification and Selection)

Finding the right startup business is one of the most popular subject today. Starting a business is no easy endeavor, but the time, effort, and challenges can be worth it if you succeed. To give yourself the best chance to be successful, take your time to carefully find the right business for you. We, at NPCS, endeavor to make business selection a simple and convenient step for any entrepreneur/startup. Our expert team, by capitalizing on its dexterity and decade's long experience in the field, has created a list of profitable ventures for entrepreneurs who wish to diversify or venture. The list so mentioned is updated regularly to give you a regular dose of new emerging opportunities.

Visit: https://www.entrepreneurindia.co/project-identification



Download Complete List of Project Reports:

Detailed Project Reports

Visit:- https://www.entrepreneurindia.co/complete-project-list

NPCS is manned by engineers, planners, specialists, financial experts, economic analysts and design specialists with extensive experience in the related industries.

Our Market Survey cum Detailed Techno Economic Feasibility Report provides an insight of market in India. The report assesses the market sizing and growth of the Industry. While expanding a current business or while venturing into new business, entrepreneurs are often faced with the dilemma of zeroing in on a suitable product/line.



And before diversifying/venturing into any product, they wish to study the following aspects of the identified product:

- Good Present/Future Demand
- Export-Import Market Potential
- Raw Material & Manpower Availability
- Project Costs and Payback Period

The detailed project report covers all aspect of business, from analyzing the market, confirming availability of various necessities such as Manufacturing Plant, Detailed Project Report, Profile, Business Plan, Industry Trends, Market Research, Survey, Manufacturing Process, Machinery, Raw Materials, Feasibility Study, Investment Opportunities, Cost and Revenue, Plant Economics, Production Schedule,



Working Capital Requirement, uses and applications, Plant Layout, Project Financials, Process Flow Sheet, Cost of Project, Projected Balance Sheets, Profitability Ratios, Break Even Analysis. The DPR (Detailed Project Report) is formulated by highly accomplished and experienced consultants and the market research and analysis are supported by a panel of experts and digitalized data bank.

We at NPCS, through our reliable expertise in the project consultancy and market research field, have demystified the situation by putting forward the emerging business opportunity in India along with its business prospects.....Read more



Contact us

NIIR PROJECT CONSULTANCY SERVICES

106-E, Kamla Nagar, Opp. Mall ST,

New Delhi-110007, India.

Email: <u>npcs.ei@gmail.com</u>, <u>info@entrepreneurindia.co</u>

Tel: +91-11-23843955, 23845654, 23845886

Mobile: +91-9097075054, 8800733955

Fax: +91-11-23845886

Website: www.entrepreneurindia.co, www.niir.org

Take a look at NIIR PROJECT CONSULTANCY SERVICES on #StreetView

https://goo.gl/VstWkd



NIIR PROJECT CONSULTANCY SERVICES

AN ISO 9001: 2015 CERTIFIED COMPANY

www.niir.org

www.entrepreneurindia.co



Who are we?

- One of the leading reliable names in industrial world for providing the most comprehensive technical consulting services
- We adopt a systematic approach to provide the strong fundamental support needed for the effective delivery of services to our Clients' in India & abroad



We at NPCS want to grow with you by providing solutions scale to suit your new operations and help you reduce risk and give a high return on application investments. We have successfully achieved top-notch quality standards with a high level of customer appreciation resulting in long lasting relation and large amount of referral work through technological breakthrough and innovative concepts. A large number of our Indian, Overseas and NRI Clients have appreciated our expertise for excellence which speaks volumes about our commitment and dedication to every client's success.



We bring deep, functional expertise, but are known for our holistic perspective: we capture value across boundaries and between the silos of any organization. We have proven a multiplier effect from optimizing the sum of the parts, not just the individual pieces. We actively encourage a culture of innovation, which facilitates the development of new technologies and ensures a high quality product.



What do we offer?

- Project Identification
- Detailed Project Reports/Pre-feasibility Reports
- Market Research Reports
- Business Plan
- Technology Books and Directory
- Industry Trend
- Databases on CD-ROM
- Laboratory Testing Services
- Turnkey Project Consultancy/Solutions
- Entrepreneur India (An Industrial Monthly Journal)

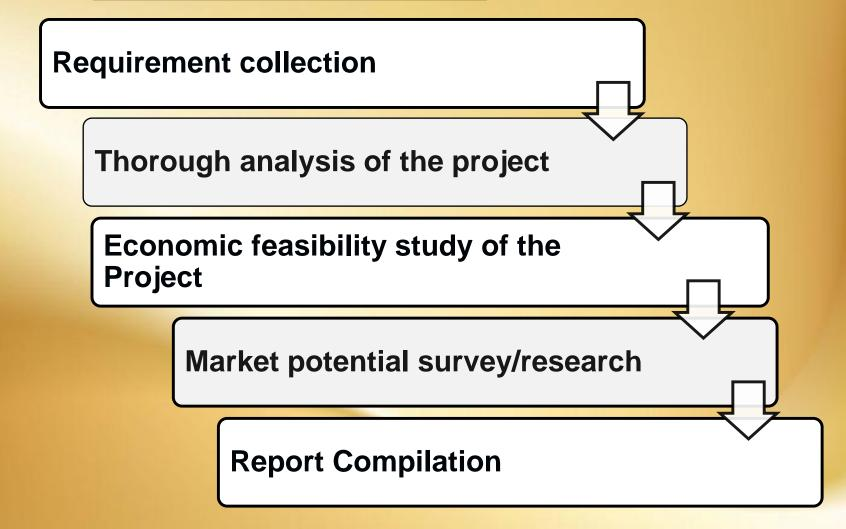


How are we different?

- We have two decades long experience in project consultancy and market research field
- We empower our customers with the prerequisite know-how to take sound business decisions
- We help catalyze business growth by providing distinctive and profound market analysis
- We serve a wide array of customers, from individual entrepreneurs to Corporations and Foreign Investors
- We use authentic & reliable sources to ensure business precision



Our Approach





Who do we Serve?

- Public-sector Companies
- Corporates
- Government Undertakings
- Individual Entrepreneurs
- o NRI's
- Foreign Investors
- Non-profit Organizations, NBFC's
- Educational Institutions
- Embassies & Consulates
- Consultancies
- Industry / trade associations



Sectors We Cover

- o Ayurvedic And Herbal Medicines, Herbal Cosmetics
- Alcoholic And Non Alcoholic Beverages, Drinks
- Adhesives, Industrial Adhesive, Sealants, Glues,
 Gum & Resin
- Activated Carbon & Activated Charcoal
- Aluminium And Aluminium Extrusion Profiles & Sections,
- Bio-fertilizers And Biotechnology
- Breakfast Snacks And Cereal Food
- Bicycle Tyres & Tubes, Bicycle Parts, Bicycle Assembling



Sectors We Cover

- Bamboo And Cane Based Projects
- Building Materials And Construction Projects
- o Biodegradable & Bioplastic Based Projects
- Chemicals (Organic And Inorganic)
- Confectionery, Bakery/Baking And Other Food
- Cereal Processing
- Coconut And Coconut Based Products
- Cold Storage For Fruits & Vegetables
- Coal & Coal Byproduct



Sectors We Cover Cont...

- Copper & Copper Based Projects
- Dairy/Milk Processing
- Disinfectants, Pesticides, Insecticides, Mosquito Repellents,
- Electrical, Electronic And Computer based Projects
- Essential Oils, Oils & Fats And Allied
- Engineering Goods
- Fibre Glass & Float Glass
- Fast Moving Consumer Goods
- Food, Bakery, Agro Processing



Sectors We Cover cont..

- Fruits & Vegetables Processing
- Ferro Alloys Based Projects
- Fertilizers & Biofertilizers
- Ginger & Ginger Based Projects
- Herbs And Medicinal Cultivation And Jatropha (Biofuel)
- Hotel & Hospitability Projects
- Hospital Based Projects
- Herbal Based Projects
- o Inks, Stationery And Export Industries



Sectors We Cover

Cont...

- Infrastructure Projects
- Jute & Jute Based Products
- Leather And Leather Based Projects
- Leisure & Entertainment Based Projects
- Livestock Farming Of Birds & Animals
- Minerals And Minerals
- Maize Processing(Wet Milling) & Maize Based Projects
- Medical Plastics, Disposables Plastic Syringe, Blood Bags
- o Organic Farming, Neem Products Etc.



Sectors We Cover cont...

- o Paints, Pigments, Varnish & Lacquer
- Paper And Paper Board, Paper Recycling Projects
- Printing Inks
- Packaging Based Projects
- Perfumes, Cosmetics And Flavours
- Power Generation Based Projects & Renewable Energy Based Projects
- Pharmaceuticals And Drugs
- Plantations, Farming And Cultivations
- o Plastic Film, Plastic Waste And Plastic Compounds
- o Plastic, PVC, PET, HDPE, LDPE Etc.



Sectors We Cover Cont...

- Potato And Potato Based Projects
- Printing And Packaging
- Real Estate, Leisure And Hospitality
- Rubber And Rubber Products
- Soaps And Detergents
- Stationary Products
- Spices And Snacks Food
- Steel & Steel Products
- Textile Auxiliary And Chemicals



Sectors We Cover Cont...

- Township & Residential Complex
- Textiles And Readymade Garments
- Waste Management & Recycling
- Wood & Wood Products
- Water Industry(Packaged Drinking Water & Mineral Water)
- Wire & Cable



MARKET RESEARCH REPORTS



Objective

- №To get a detailed scenario of the industry along with its structure and classification
- №To provide a comprehensive analysis of the industry by covering aspects like:
 - ⊗Growth drivers of the industry
 - &Latest market trends
 - ⊗Insights on regulatory framework
 - **SWOT** Analysis
 - ⊗Demand-Supply Situation
 - ⊗Foreign Trade
 - ⊗Porters 5 Forces Analysis



Objective

- №To provide forecasts of key parameters which helps to anticipate the industry performance
- ™To help chart growth trajectory of a business by detailing
 the factors that affect the industry growth
- №To help an entrepreneur/manager in keeping abreast with the changes in the industry
- ⊗To evaluate the competitive landscape of the industry by detailing:
 - ⊗Key players with their market shares
 - >> Financial comparison of present players



Clientele

- ⊗Venturist/Capitalists
- >> Entrepreneur/Companies
- **∞**Investment Funds
- &Foreign Investors, NRI's
- ⊗Project Consultants/Chartered Accountants
- **&Banks**
- **∞**Corporates

Click here for list



Data Sources









Our Team

©Our research team comprises of experts from various financial fields:

∞MBA's

®Industry Researchers

research veterans with decades of experience



Structure of the Report

- •1. Overview
- •2. Market Analysis
 - ☐2.1Growth Drivers
 - □2.2Emerging Trends in the Industry
 - □2.3Regulatory Framework
 - $\square 2.4$ SWOT Analysis
 - □2.5Herfindahl–Hirschman Index (HHI)
- •3. Market Forecasts
- •4. Key Players



Structure of the Report

Cont

- ≈5. Key Financials and Analysis
- ≥5.1 Contact Information
- ≈5.2 Key Financials
- ≈5.3 Financial comparison
- №6. Industry Size & Outlook



Take a look at NIIR PROJECT CONSULTANCY SERVICES on #Street View

https://goo.gl/VstWkd



Contact us

NIIR PROJECT CONSULTANCY SERVICES

106-E, Kamla Nagar, Opp. Mall ST,

New Delhi-110007, India.

Email: <u>npcs.ei@gmail.com</u>, <u>info@entrepreneurindia.co</u>

Tel: +91-11-23843955, 23845654, 23845886

Mobile: +91-9097075054, 8800733955

Fax: +91-11-23845886

Website: <u>www.entrepreneurindia.co</u>, <u>www.niir.org</u>

Take a look at NIIR PROJECT CONSULTANCY SERVICES on #StreetView

https://goo.gl/VstWkd



Follow us



https://www.linkedin.com/company/niir-project-consultancy-services



>https://www.facebook.com/NIIR.ORG



>https://www.youtube.com/user/NIIRproject



>https://twitter.com/npcs_in



https://www.pinterest.com/npcsindia/



THANK YOU

For more information, visit us at:

www.niir.org
www.entrepreneurindia.co